



Community Scorecard

2023

REPORT

Prepared for











Prepared by



Contents

Strategic insights	3
Approach	5
Overall performance	10
Shire of Broomehill-Tambellup	15
Shire of Cranbrook_	20
Shire of Katanning	25
Shire of Kojonup	30
Shire of Plantagenet	35
Performance against key pillars in the Strategic Community Plan:	
Performance	40
People	53
Planet	67
Place	73
Prosperity	84
Overview of community variances	94
MARKYT® Community Priorities Other stakeholder groups	98



Strategic Insights

Strategic Insights

978 community members completed a MARKYT® Community Scorecard to rate service delivery in the shires of Broomehill Tambellup, Cranbrook, Katanning, Kojonup and Plantagenet.

96% of respondents rated their local council area positively as a place to live. Overall liveabilty scores were close. The Shire of Plantagenet attracted the highest score (78 index points) followed by the shires of Broomehill-Tambellup (75), Cranbrook (72), Kojonup (68) and Katanning (64).

Across the region, the top 3 performing areas were 1) local libraries, 2) sport and recreation facilities and services, and 3) playgrounds, parks and reserves

Local roads were one of the top priorities in each local government area. Otherwise, the top priorities varied:

- Housing was one of the top priorities in the shires of Broomehill Tambellup, Cranbrook and Katanning.
- Community safety was one of the top priorities in the shires of Katanning and Kojonup.
- Health and community services was one of the top priorities in the shires of Katanning and Plantagenet.
- Youth services was one of the top priorities in the shires of Kojonup and Plantagenet.

The Shire of Broomehill-Tambellup is showing local leadership in developing and communicating a clear vision. 41% of community agree there is a clear vision, up 5% points over the past two years, now 14% points ahead of the industry average.



Approach



DLGSC's Integrated Planning and Reporting Framework requires local councils to review the Strategic Community Plan at least once every two years and the Corporate Business Plan annually.

MARKYT Community Scorecard

The Shires of Broomehill Tambellup, Cranbrook, Katanning, Kojonup and Plantagenet collaborated to participate in a regional MARKYT[®] Community Scorecard to:

- Support a review of their Strategic Community Plans
- Assess performance against objectives and key performance indicators (KPIs) in their Strategic Community Plans
- Determine community priorities
- Benchmark performance





The Study

The Shires of Broomehill Tambellup, Cranbrook, Katanning, Kojonup, Plantagenet commissioned CATALYSE® to conduct an independent regional MARKYT® Community Scorecard.

Hard copy scorecards were delivered to all households and residential PO boxes across the region using Australia Post unaddressed mail. Email invitations were sent to contacts in each Shire's customer databases. The Shires provided supporting promotions through their communication channels.

The scorecard was open from 23 October to 10 November 2023.







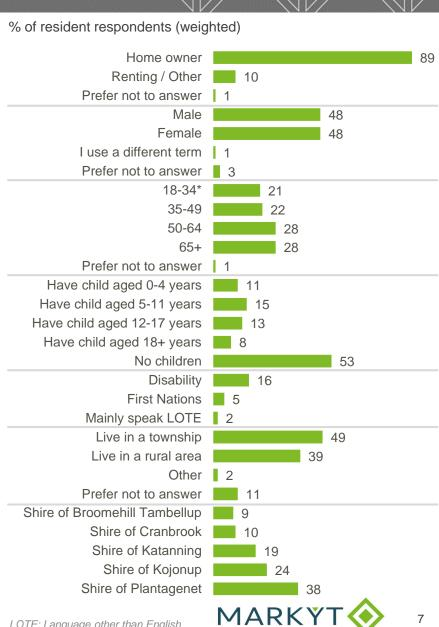
The scorecard was completed by 978 community members across the region with various connections to participating Shires:

Local resident	Business owner / operator	Community organisation manager / committee member	Out of area ratepayers and visitors	Councillors, Shire employees^
828	297	341	56	91

The main body of this report shows responses from local residents. Responses were weighted by age and gender to match the ABS Census population profile. Resutls from other groups are presented at the end of this report.

Where sub-totals add to ±1% of the parts, this is due to rounding errors to zero decimal places.

^ includes household members



MARKYT Benchmarking Excellence

Over the past 21 years, CATALYSE® has conducted community perceptions surveys for more than 70 councils across Australia. When comparable questions are asked, we publish high and average scores to enable participating councils to recognise and learn from industry leaders. In this report, average and high scores are calculated from councils that have completed a MARKYT® accredited study within the **past three years**.

Perth Region

City of Armadale Town of Bassendean City of Bayswater City of Belmont Town of Cambridge City of Canning Town of Claremont City of Cockburn Town of Cottesloe Town of East Fremantle City of Fremantle City of Joondalup City of Kalamunda City of Kwinana City of Melville Town of Mosman Park Shire of Mundaring City of Nedlands Shire of Peppermint Grove City of Perth Serpentine-Jarrahdale Shire City of South Perth City of Subiaco City of Swan Town of Victoria Park City of Vincent

Peel Region

City of Wanneroo

Shire of Boddington
City of Mandurah
Shire of Murray
Serpentine-Jarrahdale Shire

Wheatbelt Region

Shire of Chittering
Shire of Dandaragan
Shire of Gingin
Shire of Merredin
Shire of Narrogin
Shire of Northam
Shire of Pingelly
Shire of Toodyay
Shire of York

South West Region

Shire of Augusta-Margaret River Shire of Bridgetown-Greenbushes City of Bunbury City of Busselton Shire of Capel Shire of Collie Shire of Dardanup Shire of Donnybrook-Balingup Shire of Harvey

Great Southern Region

City of Albany
Shire of Broomehill-Tambellup
Shire of Cranbrook
Shire of Denmark
Shire of Gnowangerup
Shire of Jerramungup
Shire of Katanning
Shire of Kent
Shire of Kojonup
Shire of Plantagenet
Shire of Woodanilling





How to read MARKYT® performance dashboards

Performance Ratings

The chart shows community perceptions of performance on a five point scale from excellent to terrible.

MARKYT® Industry Standards Show Council performance compared to other councils.

Council Score is the Council's performance index score.

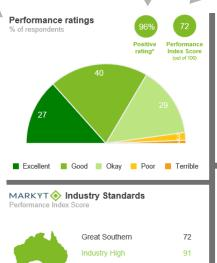
Industry High is the highest score achieved by participating councils.

Industry Average is the average score among participating.

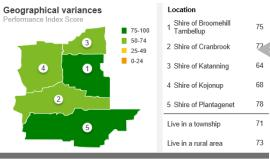
Positive rating

Is the percentage of respondents who provided a rating of okay, good or excellent. The **Performance Index Score** is a weighted score out of 100.

Score	Average Rating
100	Excellent
75	Good
50	Okay
25	Poor
0	Terrible



Industry Average





Geographical variances

Maps variances across the region by location.

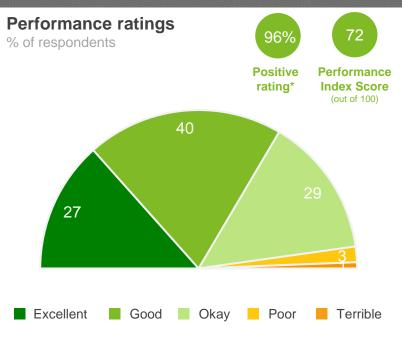
Community variances

Shows how performance ratings vary across the community by key demographics.

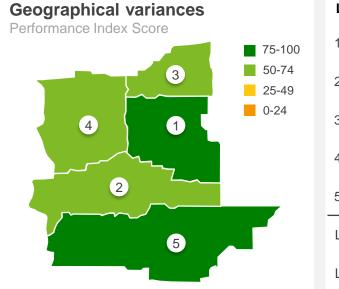


Overall Performance

Place to live







Location	
Shire of Broomehill Tambellup	75
2 Shire of Cranbrook	72
3 Shire of Katanning	64
4 Shire of Kojonup	68
5 Shire of Plantagenet	78
Live in a township	71
Live in a rural area	73

Community variances

Performance Index Score

Disability & co		Age of children		Gender
D	67	0-4 years	75	Male
First I	71	5-11 years	70	Female
Mainly speak	66	12-17 years		Age
	69	18+ years	69	18-34 years
Homeowners	75	No children	71	35-49 years
Home	73	NO CHIIGIEH	71	50-64 years
Renting			76	65+ vears

Disability & culture			
Disability	68		
First Nations	65		
Mainly speak LOTE#	69		
Homeownership			
Homeowner	73		
Renting / other	70		

Q. How would you rate performance in the following areas?

Base: All respondents, excludes 'unsure' and 'no response' (n = 822).

* Positive Rating = excellent, good + okay # Small base size (<20 respondents)



Overall Performance | industry comparisons

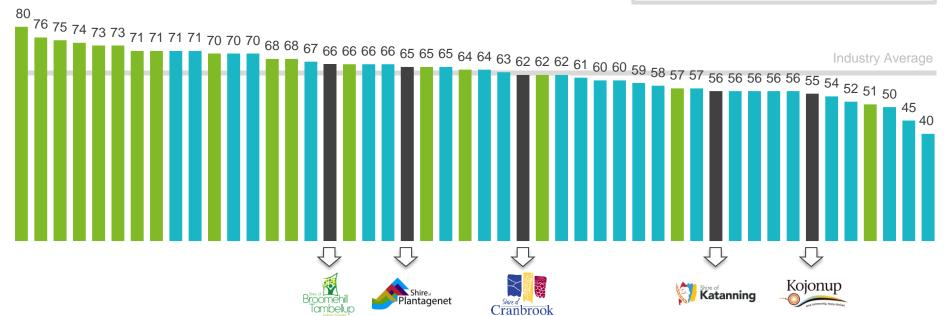
The 'Overall Performance Index Score' is a combined measure of 'place to live' and 'governing organisation'. The Shire of Broomehill-Tambellup has the highest score among the group of five councils from the Great Southern Region that are participating in this study.

Overall Performance Index Score

average of 'place to live' and 'governing organisation'

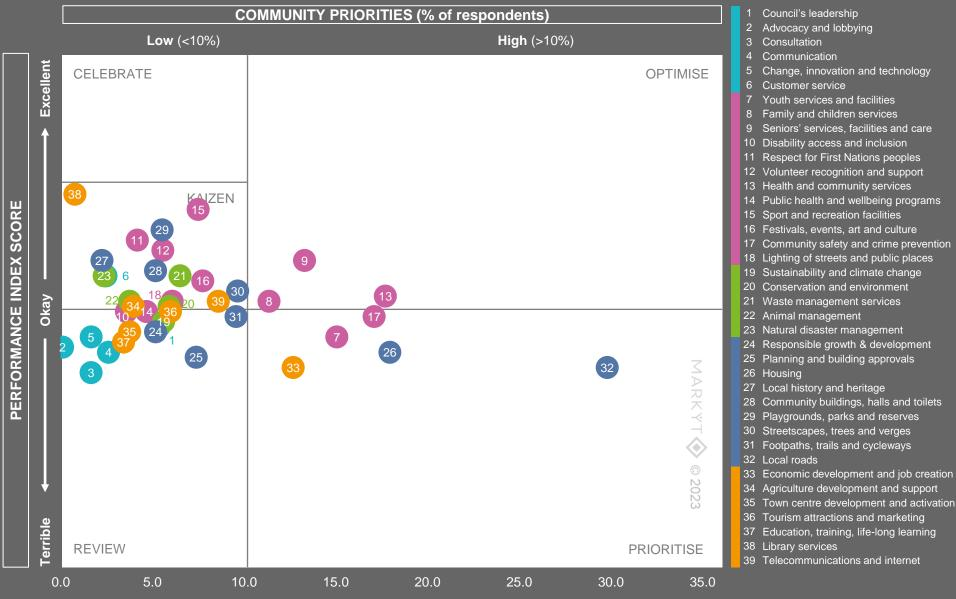
- Great Southern Councils
- Metropolitan Councils
- Regional Councils





MARKYT Community Priorities

Regional results: 5 councils



Q. How would you rate performance in the following areas? Base: All respondents, excludes unsure and no response. (n=varies)

Q. Which areas would you most like the Council to focus on improving? Base: All respondents, excludes no response (n=734)

Shire of Broomehill-Tambellup



Broomehill Tambellur Towns ferward

Vision



41

% agree

14% points <u>above</u> Industry Average and up 5% points from 2021

Liveability



75

Performance Index Score

1 index point <u>above</u> Industry Average and up 1 point from 2021

Governance



56

Performance Index Score

4 index points <u>above</u> Industry Average and down 4 points from 2021

Rates Value



48

Performance Index Score

6 index points <u>above</u> Industry Average and down 3 points from 2021

Top 3 performers

- · Sport and recreation facilities and services
- · Library services
- Streetscapes, trees and verges
- · Community buildings and halls

Most improved

- · Local history and heritage
- · Health and community services
- · Development and activation of the town centre

Strongest compared to other councils

- Council's leadership
- Sport and recreation facilities and services
- Consultation
- · Streetscapes, trees and verges



Priorities

Loc

Local roads



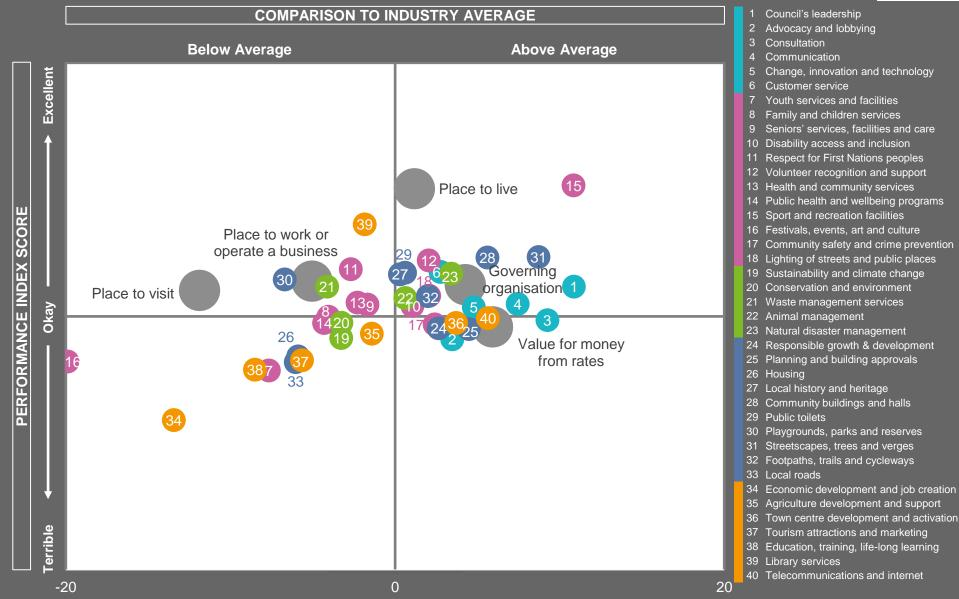
Housing



Economic development

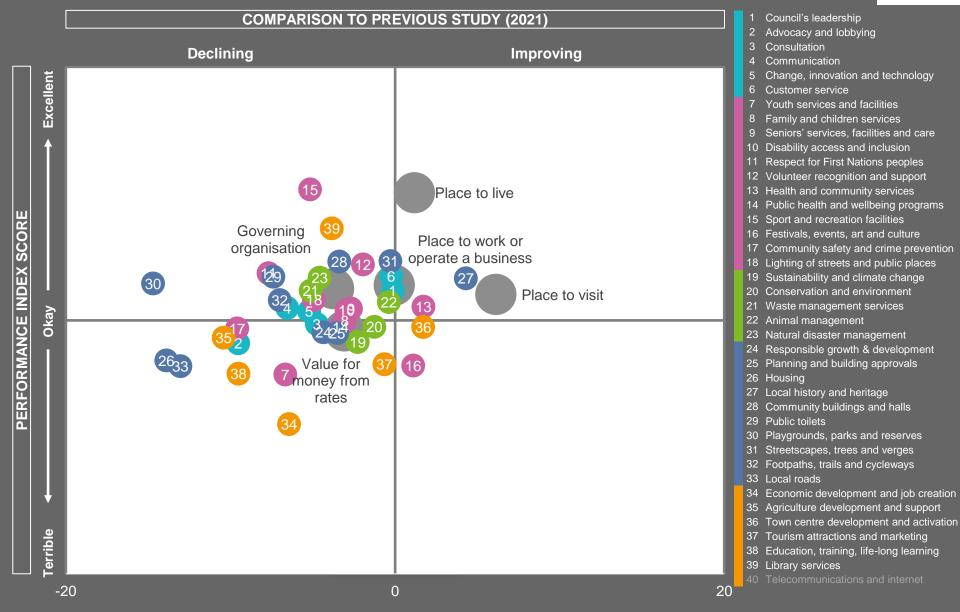
MARKYT Benchmark Matrix





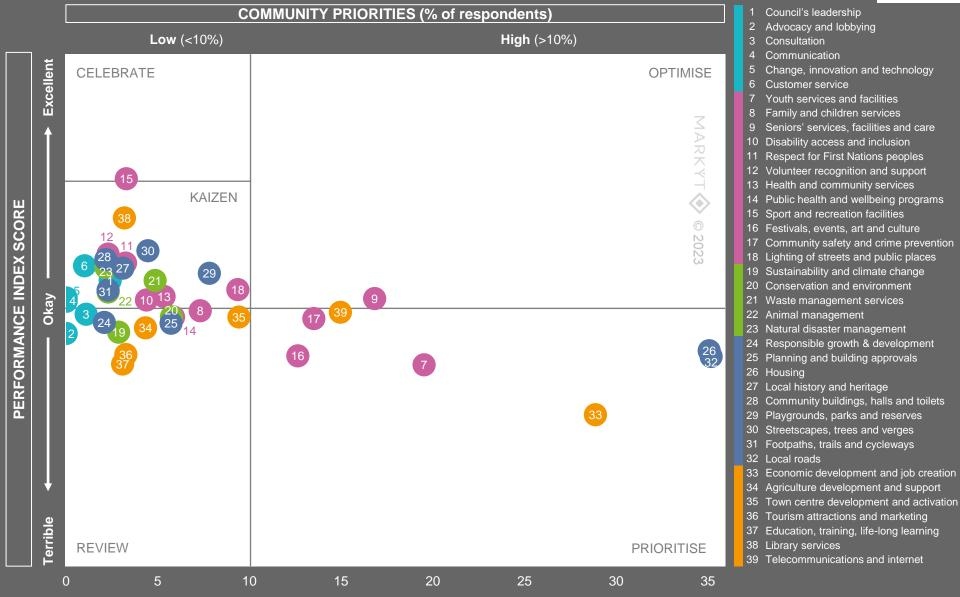
MARKYT Community Trends Window





MARKYT Community Priorities





Q. How would you rate performance in the following areas? Base: All respondents, excludes unsure and no response. (n=varies)

Q. Which areas would you most like the Council to focus on improving? Base: All respondents, excludes no response (n=65) Copyright CATALYSE® Pty Ltd. © 2023

Shire of Cranbrook



Vision



28

% agree

1% points <u>above</u> Industry Average and no change from 2019

Liveability



72

Performance Index Score

2 index points <u>below</u> Industry Average and up 4 points from 2019

Governance



52

Performance Index Score

On par with Industry Average and down 3 points from 2019

Rates Value



46

Performance Index Score

4 index points <u>above</u> Industry Average and up 1 points from 2019

Top 3 performers

- Public toilets
- · Playgrounds, parks and reserves
- · Seniors' services, facilities and care

Most improved

- Playgrounds, parks and reserves
- · Respect for First Nations peoples
- · Seniors' services, facilities and care

Strongest compared to other councils

- Community safety and crime prevention
- Public toilets
- · Seniors' services, facilities and care



Priorities



Local roads



Housing



Economic development

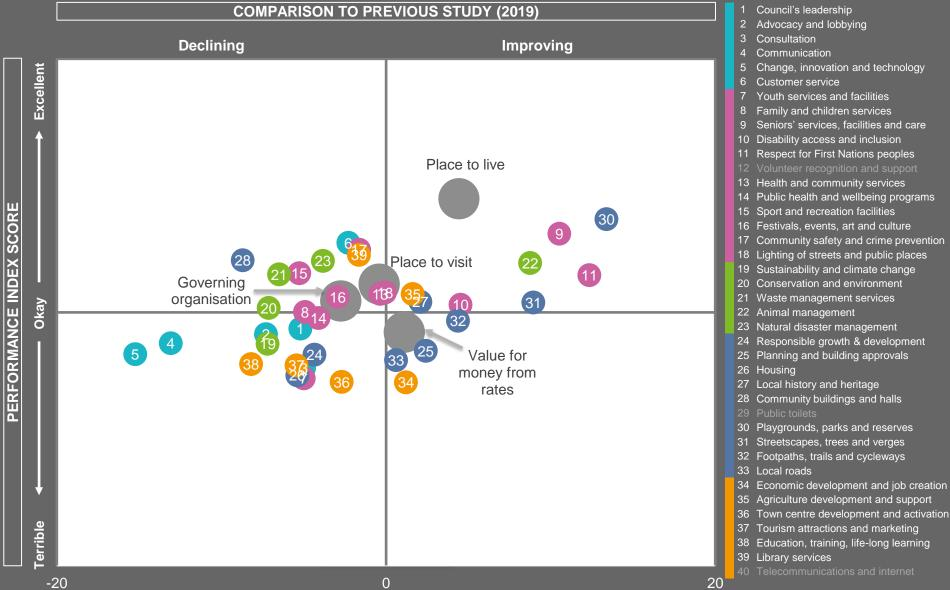
MARKYT Benchmark Matrix





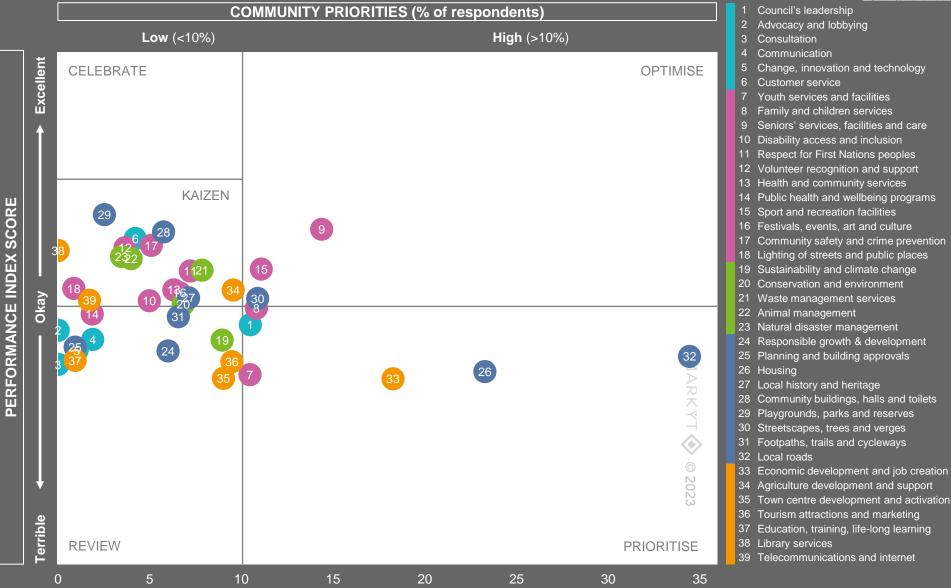
MARKYT Community Trends Window





MARKYT Community Priorities





- Q. How would you rate performance in the following areas? Base: All respondents, excludes unsure and no response. (n=varies)
- Q. Which areas would you most like the Council to focus on improving? Base: All respondents, excludes no response (n=75)

Shire of Katanning

MARKYT Strategic Overview



Vision



% agree

6% points below Industry Average and down 15% points from 2021

Liveability



Performance Index Score

10 index points below Industry Average and on par with 2021

Governance



Performance Index Score

5 index points below Industry Average and down 7 points from 2021

Rates Value



35

Performance Index Score

7 index points below Industry Average and down 6 points from 2021

Top 3 performers

- Playgrounds, parks and reserves
- Festivals, events, art and cultural activities
- Library services

Most improved

- Economic development and job creation
- Respect for First Nations peoples
- Volunteer recognition and support

Strongest compared to other councils

- Playgrounds, parks and reserves
- Festivals, events, art and cultural activities
- Council's leadership
- Development and activation of the town centre



Local roads



Community safety and crime prevention



Priorities

Health and community services



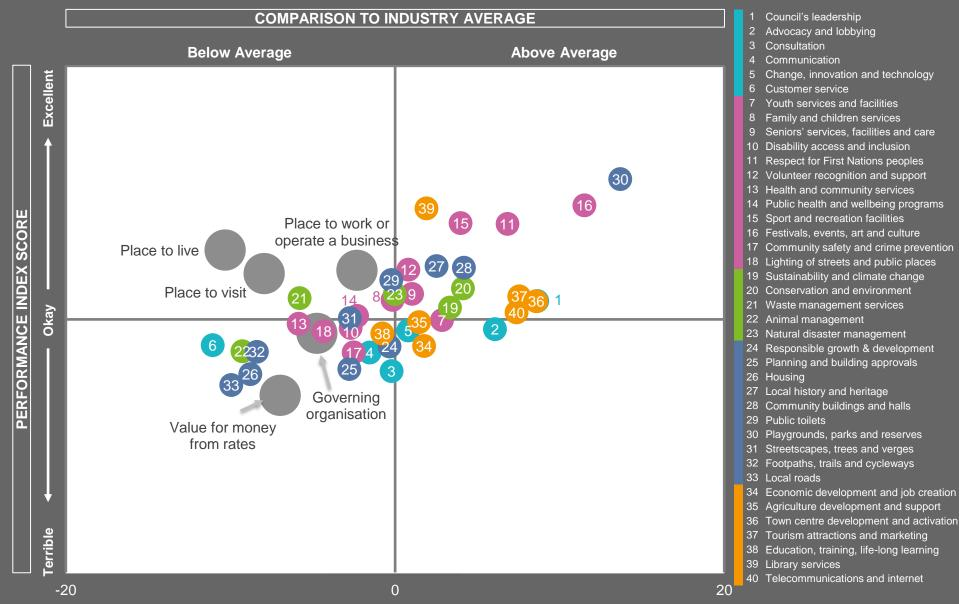
Housing



Footpaths, trails and cycleways

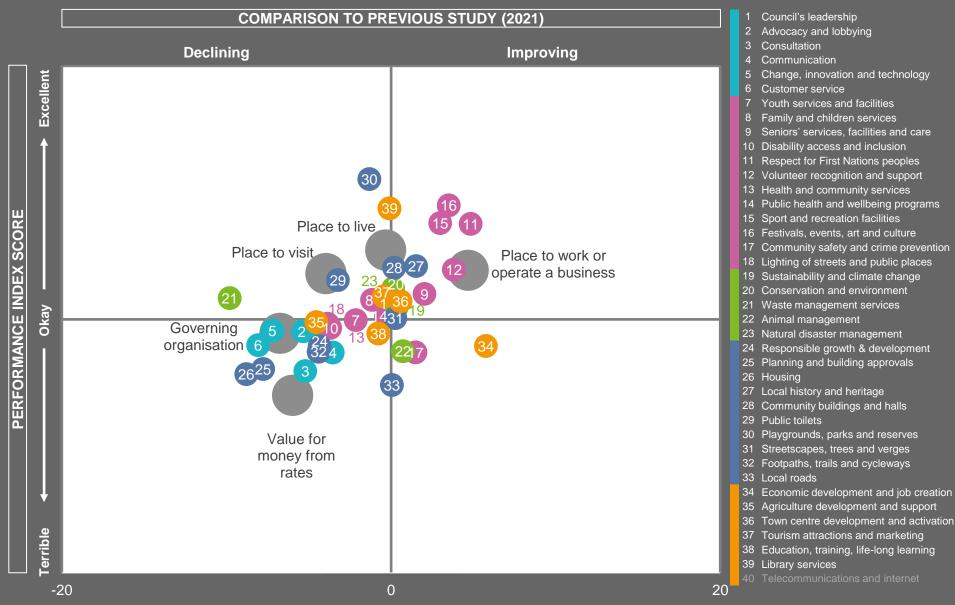
MARKYT Benchmark Matrix





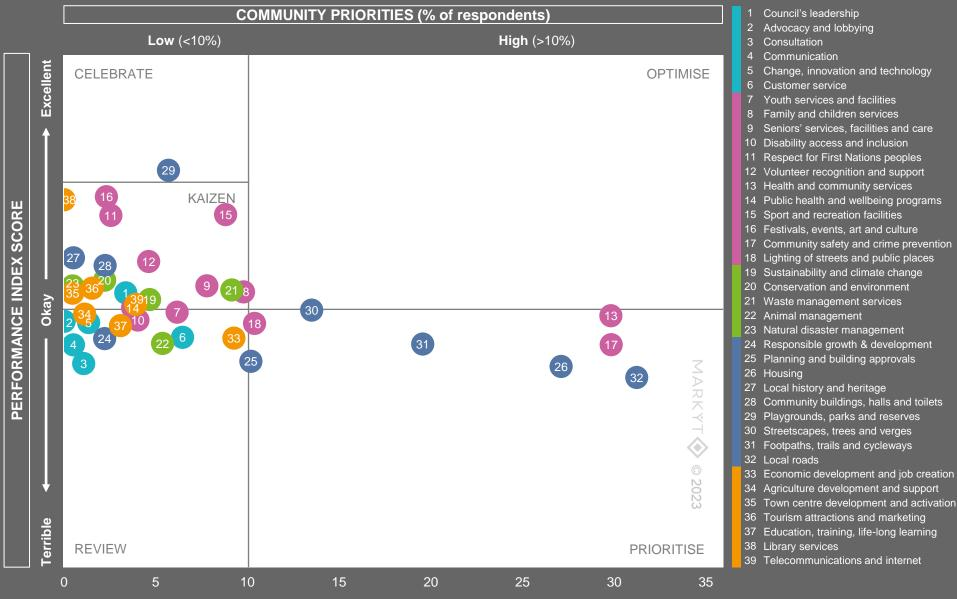
MARKYT Community Trends Window





MARKYT Community Priorities





- Q. How would you rate performance in the following areas? Base: All respondents, excludes unsure and no response. (n=varies)
- Q. Which areas would you most like the Council to focus on improving? Base: All respondents, excludes no response (n=139)

Shire of Kojonup

MARKYT Strategic Overview



Vision



17

% agree

10% points <u>below</u> Industry Average and up 5% points from 2021

Liveability



68

Performance Index Score

6 index points <u>below</u> Industry Average and down 3 points from 2021

Governance



41

Performance Index Score

11 index points <u>below</u> Industry Average and up 1 point from 2021

Rates Value



31

Performance Index Score

11 index points <u>below</u> Industry Average and down 3 points from 2021

Top 3 performers

- Library services
- · Respect for First Nations peoples
- Sport and recreation facilities and services

Most improved

- Public toilets
- · Council's leadership
- Planning and building approvals

Strongest compared to other councils

- Respect for First Nations peoples
- Public toilets
- · Telecommunications and internet services
- · Seniors' services, facilities and care
- · Sport and recreation facilities and services



Local roads



Priorities

Community safety and crime prevention

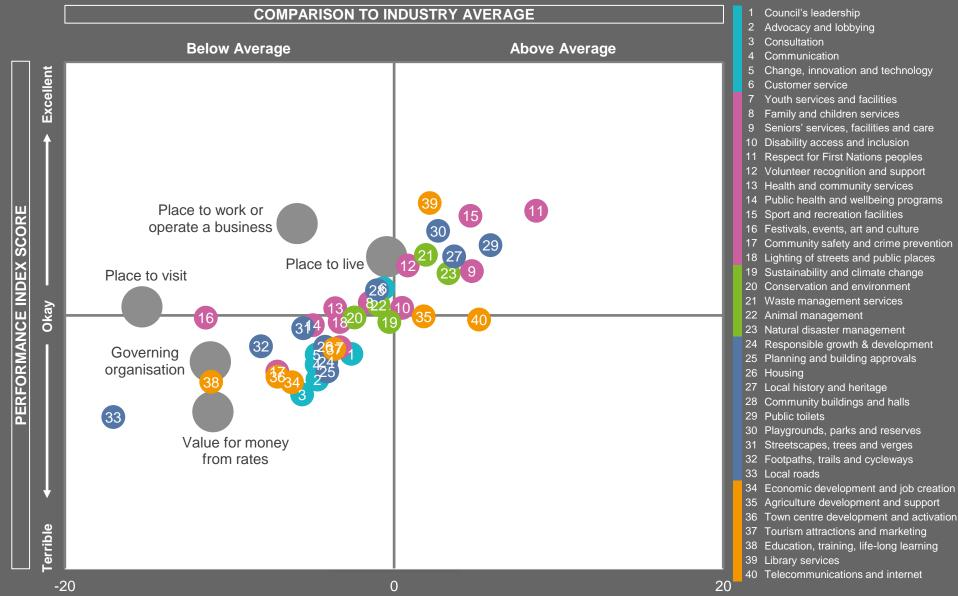


Youth services and facilities



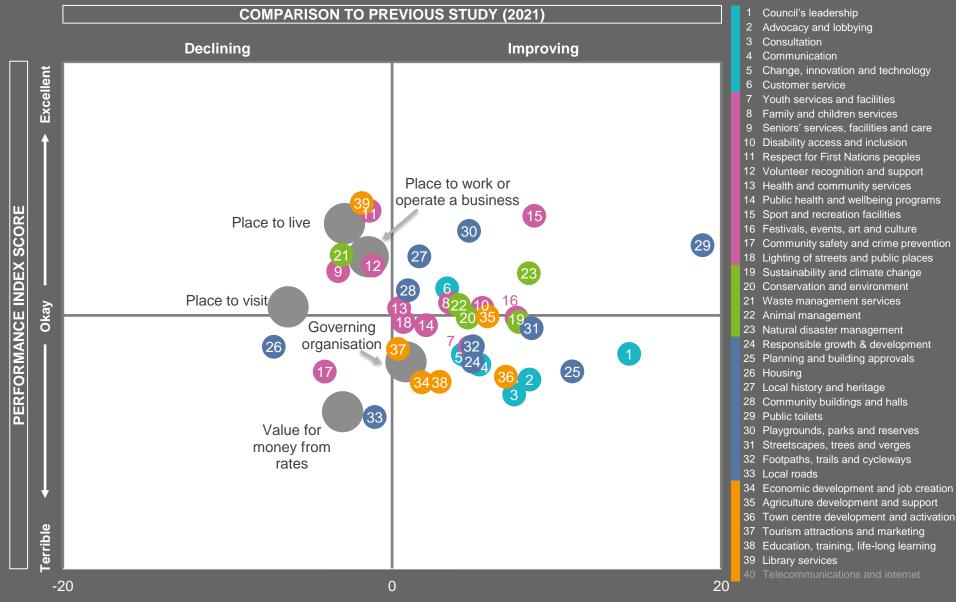
MARKYT Benchmark Matrix





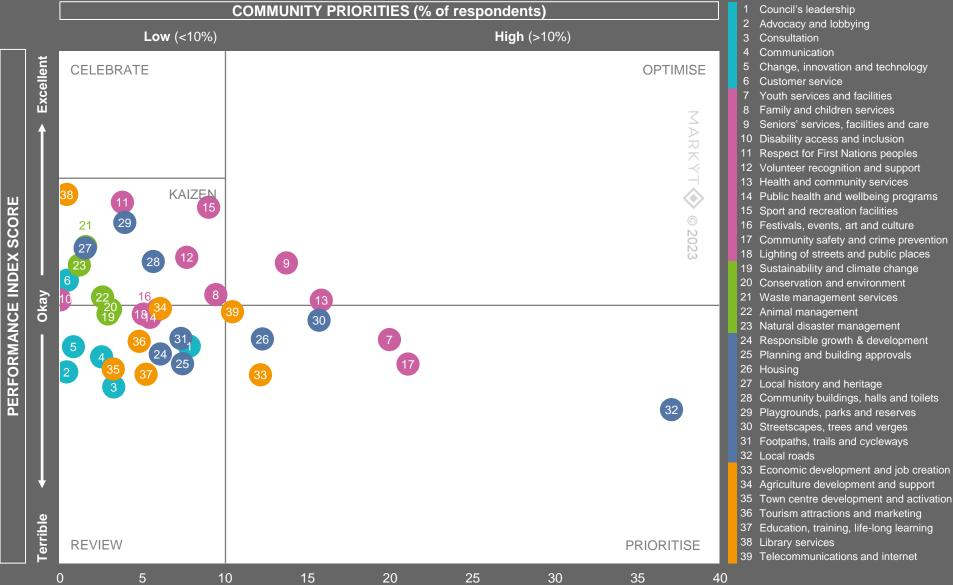
MARKYT Community Trends Window





MARKYT Community Priorities





- Q. How would you rate performance in the following areas? Base: All respondents, excludes unsure and no response. (n=varies)
- Q. Which areas would you most like the Council to focus on improving? Base: All respondents, excludes no response (n=177) Copyright CATALYSE® Pty Ltd. © 2023

Shire of Plantagenet

MARKYT Strategic Overview



Vision



25

% agree

2% points <u>below</u> Industry Average and down 4% points from 2022

Liveability



78

Performance Index Score

4 index points <u>above</u> Industry Average and on par with 2022

Governance



52

Performance Index Score

On par with the Industry Average and down 6 points from 2022

Rates Value



48

Performance Index Score

6 index points <u>above</u> Industry Average and down 1 point from 2022

Top 3 performers

- Library services
- · Sport and recreation facilities and services
- Volunteer recognition and support

Most improved

- Tourism attractions and destination marketing
- · Footpaths, trails and cycleways
- Sport and recreation facilities and services

Strongest compared to other councils

- Telecommunications and internet services
- · Sport and recreation facilities and services
- Tourism attractions and destination marketing
- · Seniors' services, facilities and care
- Community safety and crime prevention



Local roads



Priorities

Health and community services



Youth services and facilities



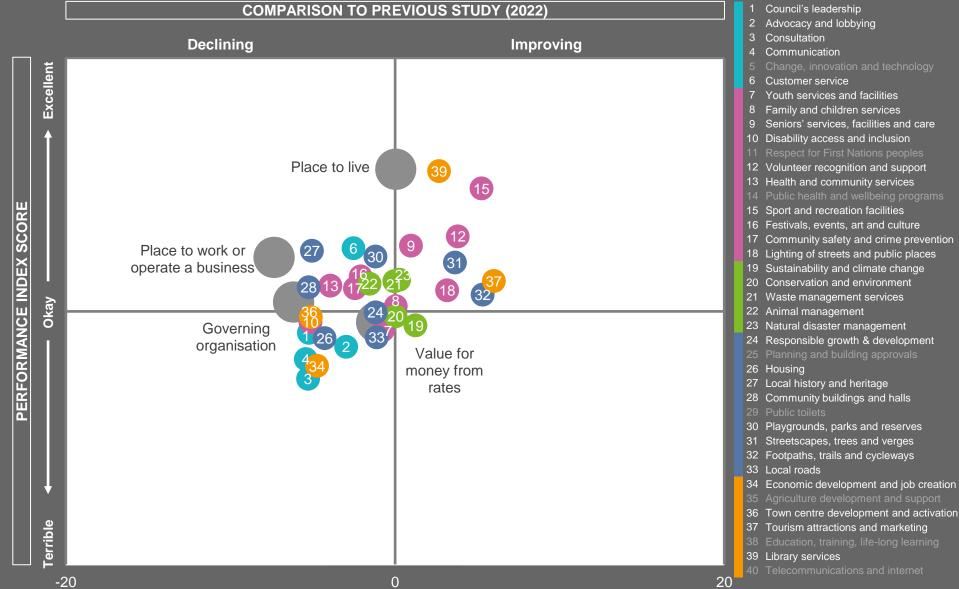
MARKYT Benchmark Matrix





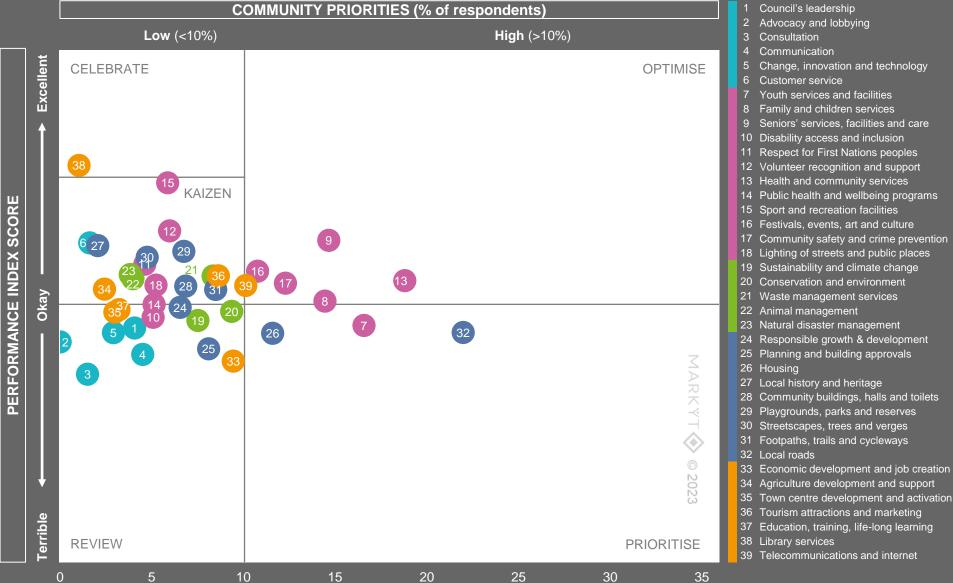
MARKYT Community Trends Window





MARKYT Community Priorities

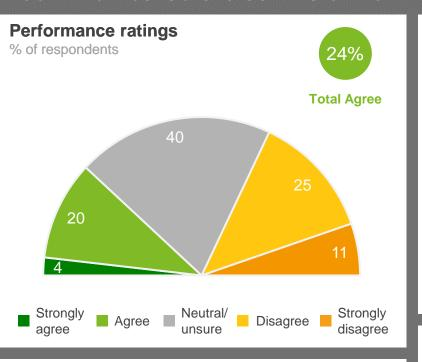




- Q. How would you rate performance in the following areas? Base: All respondents, excludes unsure and no response. (n=varies)
- Q. Which areas would you most like the Council to focus on improving? Base: All respondents, excludes no response (n=279) Copyright CATALYSE® Pty Ltd. © 2023

Performance

The Shire has developed and communicated a clear vision for the area

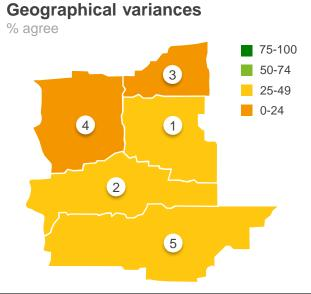


Industry Standards

Great Southern

Industry Average

Industry High



Location	
1 Shire of Broomehill Tambellup	41
2 Shire of Cranbrook	28
3 Shire of Katanning	21
4 Shire of Kojonup	17
5 Shire of Plantagenet	25
Live in a township	28
Live in a rural area	21

Community variances

% agree

24

50

27

Gender		Age of children
Male	27	0-4 years
Female	22	5-11 years
Age		12-17 years
18-34 years	22	18+ years
35-49 years	23	No children
50-64 years	21	NO CHIIGIEH
65+ years	29	

Disability & culture					
Disability	16				
First Nations	15				
Mainly speak LOTE#	25				
Homeownership					
Homeowner	24				

Renting / other

MARKYT

% agree

2714

14

15 29

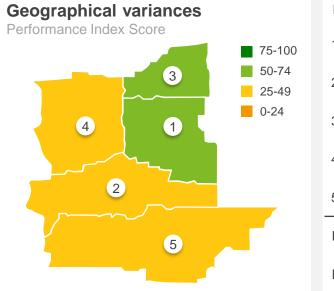
Q. How strongly do you agree or disagree with the following statements? Base: All respondents, excludes 'no response' (n = 820).

[#] Small base size (<20 respondents)

Council's leadership







\ \ \ \ \ \ \ \ \ \ \ \ \ \ \ \ \ \ \ \	<i>V</i>
Location	
1 Shire of Broomehill Tambellup	56
2 Shire of Cranbrook	47
3 Shire of Katanning	54
4 Shire of Kojonup	42
5 Shire of Plantagenet	46
Live in a township	49
Live in a rural area	47

Community variances

Performance Index Score

Gender		Age of children	
Male	50	0-4 years	41
Female	46	5-11 years	50
Age		12-17 years	44
18-34 years	43	18+ years	51
35-49 years	49	No children	49
50-64 years	44	No children	43
65+ years	53		

Disability & culture				
Disability	44			
First Nations	41			
Mainly speak LOTE#	52			
Homeownership				
Homeowner	48			

Renting / other

Q. How would you rate performance in the following areas?

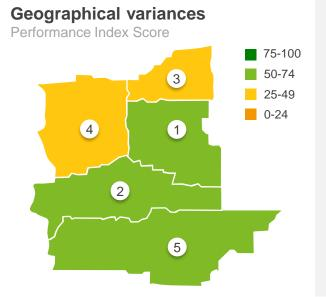
Base: All respondents, excludes 'unsure' and 'no response' (n = 669).

* Positive Rating = excellent, good + okay # Small base size (<20 respondents)

Governing organisation







\ \ \ \ \ \ \ \ \ \ \ \ \ \ \ \ \ \ \	V
Location	
1 Shire of Broomehill Tambellup	56
2 Shire of Cranbrook	52
3 Shire of Katanning	47
4 Shire of Kojonup	41
5 Shire of Plantagenet	52
Live in a township	50
Live in a rural area	46

Community variances

Performance Index Score

Gender		Age of children	
Male	49	0-4 years	39
Female	49	5-11 years	45
Age		12-17 years	42
18-34 years	43	18+ years	48
35-49 years	47	No children	51
50-64 years	46	No children	31
65+ years	57		

Disability & culture				
Disability	45			
First Nations	44			
Mainly speak LOTE#	50			
Homeownership				
Homeowner	49			

Renting / other

Q. How would you rate performance in the following areas?

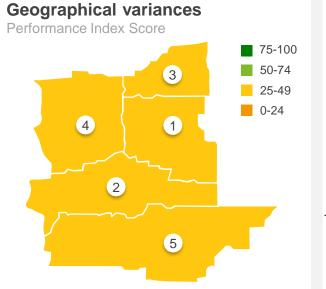
Base: All respondents, excludes 'unsure' and 'no response' (n = 791).

* Positive Rating = excellent, good + okay # Small base size (<20 respondents)

Value for money from Council rates







\ \ \ \ \ \ \ \ \ \ \ \ \ \ \ \ \ \ \ \	<i>V</i>
Location	
1 Shire of Broomehill Tambellup	48
2 Shire of Cranbrook	46
3 Shire of Katanning	35
4 Shire of Kojonup	31
5 Shire of Plantagenet	48
Live in a township	43
Live in a rural area	40

Community variances

Performance Index Score

Disability & o		Age of children		Gender
С	33	0-4 years	42	Male
First	37	5-11 years	41	Female
Mainly speak	34	12-17 years		Age
	37	18+ years	34	18-34 years
Homeowners		•	39	35-49 years
Hom	45	No children	41	50-64 years
Rentino			49	65+ years

Disability & culture

Disability 38

First Nations 34

Mainly speak LOTE# 44

Homeownership

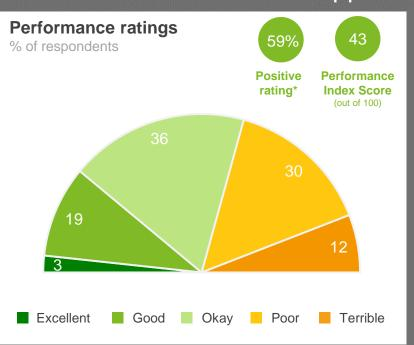
Homeowner 42

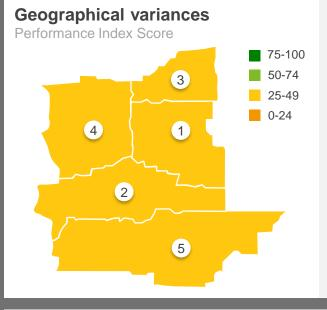
Renting / other 32

Base: All respondents, excludes 'unsure' and 'no response' (n = 770).

^{*} Positive Rating = excellent, good + okay # Small base size (<20 respondents)

Advocacy & lobbying on behalf of the community to influence decisions and support local causes





\ \ \ \ \ \ \ \ \ \ \ \ \ \ \ \ \ \ \ \	V
Location	
1 Shire of Broomehill Tambellup	45
2 Shire of Cranbrook	46
3 Shire of Katanning	48
4 Shire of Kojonup	37
5 Shire of Plantagenet	43
Live in a township	45
Live in a rural area	43

Community variances

Performance Index Score

010	
Great Southern	43
Industry High	56
Industry Average	42

Gender		Age of children	
Male	45	0-4 years	39
Female	41	5-11 years	44
Age		12-17 years	39
18-34 years	41	18+ years	45
35-49 years	42	No children	45
50-64 years	41	No ciliaren	43
65+ years	48		

Disability & culture				
Disability	39			
First Nations	36			
Mainly speak LOTE#	54			
Homeownership				
Homeowner	43			
Renting / other	37			

Q. How would you rate performance in the following areas?

MARKYT Industry Standards

Performance Index Score

Base: All respondents, excludes 'unsure' and 'no response' (n = 605).

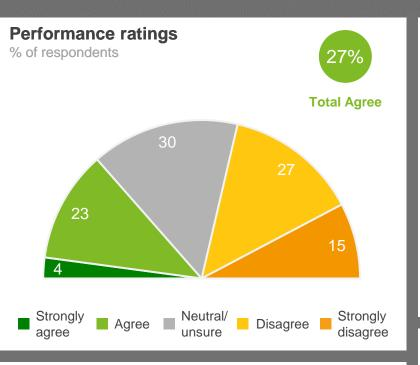


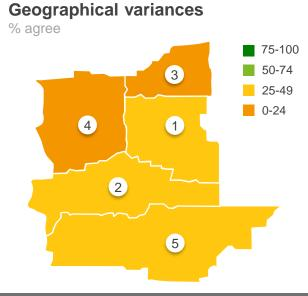
The Shire has a good understanding of community needs

27

51

27





(11/)1	<i>V</i>
Location	
1 Shire of Broomehill Tambellup	36
2 Shire of Cranbrook	34
3 Shire of Katanning	24
4 Shire of Kojonup	20
5 Shire of Plantagenet	29
Live in a township	30
Live in a rural area	27

Community variances

% agree

Gender		Age of children	
Male	32	0-4 years	26
Female	24	5-11 years	20
Age		12-17 years	19
18-34 years	25	18+ years	29
35-49 years	29	No children	31
50-64 years	22	No children	51
65+ years	33		

Disability & culture				
Disability	21			
First Nations	13			
Mainly speak LOTE#	29			
Homeownership				
Homeowner	27			

Renting / other

Q. How strongly do you agree or disagree with the following statements? Base: All respondents, excludes 'no response' (n = 819).

Great Southern

Industry Average

Industry High

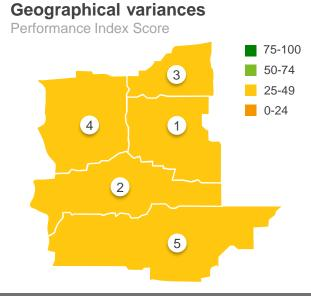
MARKYT Industry Standards

% agree

[#] Small base size (<20 respondents)

How the community is consulted on local issues





\ \ \ \ \ \ \ \ \ \ \ \ \ \ \ \ \ \ \ \	V
Location	
1 Shire of Broomehill Tambellup	49
2 Shire of Cranbrook	39
3 Shire of Katanning	40
4 Shire of Kojonup	34
5 Shire of Plantagenet	37
Live in a township	39
Live in a rural area	37

Community variances

Performance Index Score

Performance Index	Score		(
	Great Southern	38	,
	Industry High	55	
A V	Industry Average	40	

Gender		Age of children	
Male	40	0-4 years	32
Female	37	5-11 years	39
Age		12-17 years	36
18-34 years	35	18+ years	38
35-49 years	37	No children	40
50-64 years	36	140 CHIIGICH	40
65+ years	44		

Disability & culture			
Disability	34		
First Nations	31		
Mainly speak LOTE#	48		
Homeownership			
Homeowner	38		
Renting / other	37		

Q. How would you rate performance in the following areas?

MARKYT Industry Standards

Base: All respondents, excludes 'unsure' and 'no response' (n = 692).

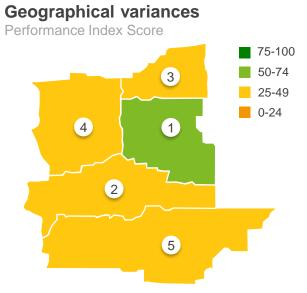


How the community is informed about what's happening in the local area





45



Location	
Shire of Broomehill Tambellup	52
2 Shire of Cranbrook	44
3 Shire of Katanning	43
4 Shire of Kojonup	40
5 Shire of Plantagenet	41
Live in a township	44
Live in a rural area	42

Community variances

Performance Index Score

Gender		Age of children		Disability & culture
Male	45	0-4 years	38	Disability
Female	41	5-11 years	42	First Nations
Age		12-17 years	39	Mainly speak LOTE#
18-34 years	41	18+ years	44	, ,
35-49 years	39	•		Homeownership
50-64 years	43	No children	44	Homeowner
65+ years	46			Renting / other

Q. How would you rate performance in the following areas?

MARKYT Industry Standards

Performance Index Score

Base: All respondents, excludes 'unsure' and 'no response' (n = 728).

Great Southern

Industry Average

Industry High

* Positive Rating = excellent, good + okay # Small base size (<20 respondents)

37

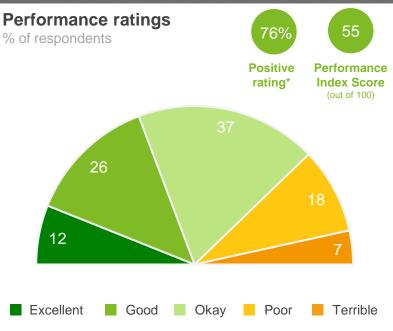
31

47

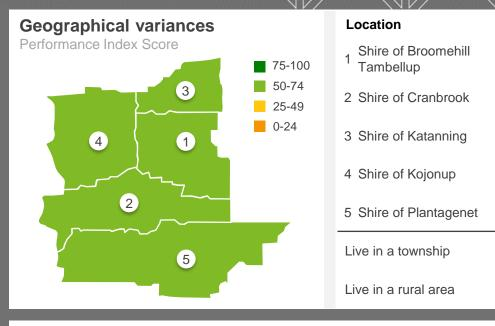
43

40

Shire's newsletter







Community variances

Performance Index Score

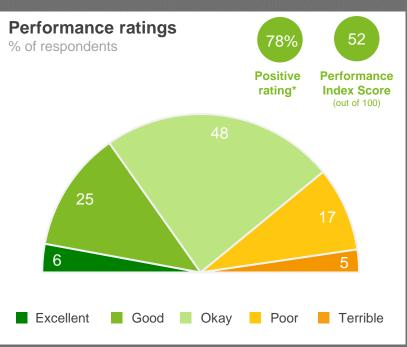
Gender		Age of children		Disability & culture
Male	57	0-4 years	45	Disability
Female	54	5-11 years	55	First Nations
Age		12-17 years	54	Mainly speak LOTE#
18-34 years	55	18+ years	49	, .
35-49 years	55	,		Homeownership
50-64 years	54	No children	57	Homeowner
65+ years	57			Renting / other

Q. How would you rate performance in the following areas?

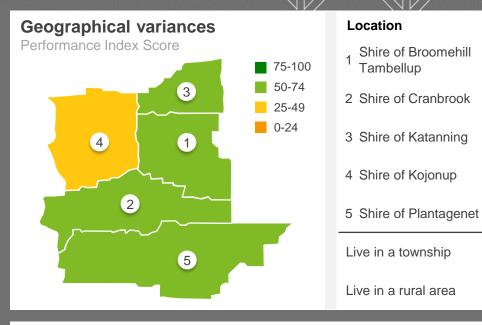
Base: All respondents, excludes 'unsure' and 'no response' (n = 555).

* Positive Rating = excellent, good + okay # Small base size (<20 respondents)

Shire's website







Community variances

Performance Index Score

Gender		Age of children		Disability & culture
Male	53	0-4 years	50	Disability
Female	52	5-11 years	52	First Nations
Age		12-17 years	50	Mainly speak LOTE#
18-34 years	50	18+ years	50	
35-49 years	54	No children	53	Homeownership
50-64 years	52	No children	55	Homeowner
65+ years	54			Renting / other

MA	DV	VТ	\wedge
IVIA	KK	ΥI	V

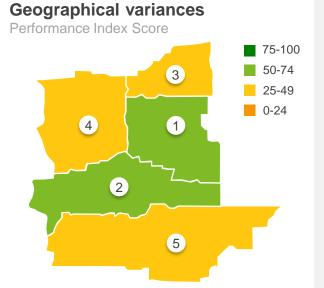
Base: All respondents, excludes 'unsure' and 'no response' (n = 544).

^{*} Positive Rating = excellent, good + okay # Small base size (<20 respondents)

Social media presence







\ \ \ \ \ \ \ \ \ \ \ \ \ \ \ \ \ \ \	I V		
Location			
Shire of Broomehill Tambellup	51		
2 Shire of Cranbrook	56		
3 Shire of Katanning	47		
4 Shire of Kojonup	41		
5 Shire of Plantagenet	49		
Live in a township			
Live in a rural area 48			

Community variances

Performance Index Score

Gender		Age of children		Disability & culture
Male	48	0-4 years	47	Disability
Female	48	5-11 years	50	First Nations
Age		12-17 years	45	Mainly speak LOTE#
18-34 years	51	18+ years	44	
35-49 years	48	•	47	Homeownership
50-64 years	46	No children	47	Homeowner
65+ years	46			Renting / other

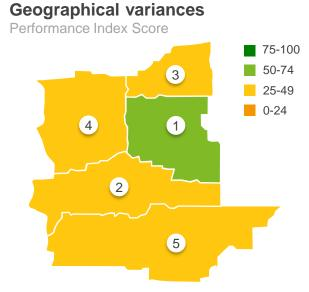
Disability & culture					
Disability	44				
First Nations	50				
Mainly speak LOTE#	54				
Homeownership					
Homeowner	48				

Q. How would you rate performance in the following areas?

Base: All respondents, excludes 'unsure' and 'no response' (n = 513).

Embracing change, innovation and technology





\ \ \ \ \ \ \ \ \ \ \ \ \ \ \ \ \ \ \ \	
Location	
1 Shire of Broomehill Tambellup	52
2 Shire of Cranbrook	42
3 Shire of Katanning	48
4 Shire of Kojonup	42
5 Shire of Plantagenet	45
Live in a township	46
Live in a rural area	44

Community variances

Performance Index Score

MARKYT Index So		
	Great Southern	45
	Industry High	59
	Industry Average	47

Gender		Age of children	
Male	47	0-4 years	40
Female	43	5-11 years	44
Age		12-17 years	42
18-34 years	43	18+ years	45
35-49 years	43	No children	47
50-64 years	45	NO CITICIEN	47
65+ years	49		

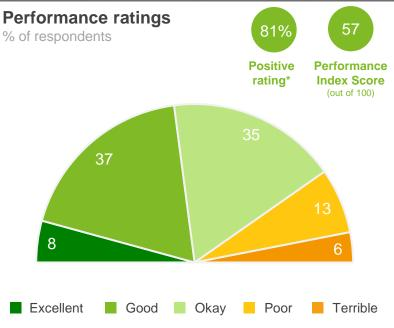
Disability & culture					
Disability	40				
First Nations	47				
Mainly speak LOTE# 50					
Homeownership					
Homeowner	46				
Renting / other 42					

Q. How would you rate performance in the following areas?

Base: All respondents, excludes 'unsure' and 'no response' (n = 617).

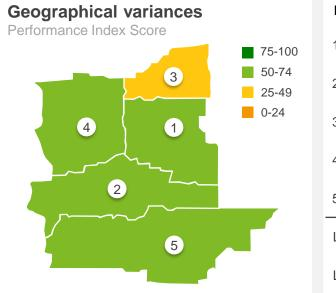


Customer service





56



Location	
1 Shire of Broomehill Tambellup	59
2 Shire of Cranbrook	64
3 Shire of Katanning	45
4 Shire of Kojonup	55
5 Shire of Plantagenet	62
Live in a township	57
Live in a rural area	58

Community variances

Performance Index Score

Gender		Age of children		Disability & culture
Male	58	0-4 years	54	Disability
Female	56	5-11 years	51	First Nations
Age		12-17 years	51	Mainly speak LOTE#
18-34 years	54	18+ years	58	
35-49 years	53	No children	ΕO	Homeownership
50-64 years	58	No children	59	Homeowner
65+ years	61			Renting / other

MARKYT�

MARKYT Industry Standards

Performance Index Score

Base: All respondents, excludes 'unsure' and 'no response' (n = 729).

Great Southern

Industry Average

Industry High

54

53

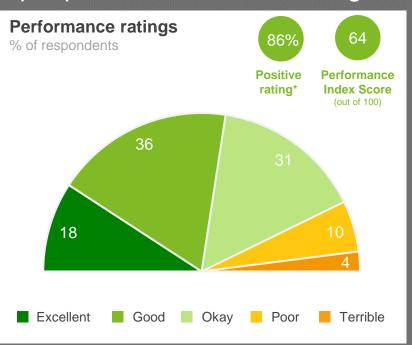
46

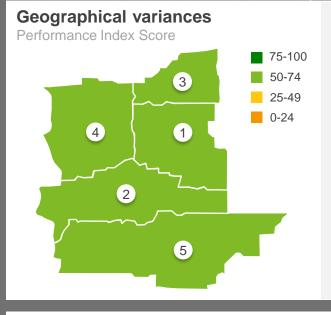
58

^{*} Positive Rating = excellent, good + okay # Small base size (<20 respondents)

People

Recognition and respect for First Nations peoples, cultures and heritage





Location	3 × 100000000000000000000000000000000000
Shire of Broomehill Tambellup	59
2 Shire of Cranbrook	57
3 Shire of Katanning	69
4 Shire of Kojonup	71
5 Shire of Plantagenet	58
Live in a township	63
Live in a rural area	66

Community variances

Performance Index Score

64	
71	
62	

Gender		Age of children	
Male	67	0-4 years	64
Female	61	5-11 years	67
Age		12-17 years	69
18-34 years	66	18+ years	65
35-49 years	67	No children	61
50-64 years	61	140 cilliaren	01
65+ years	62		

Disability & culture			
Disability	58		
First Nations	50		
Mainly speak LOTE#	64		
Homeownership			
Homeowner	63		
Renting / other	69		

Q. How would you rate performance in the following areas?

MARKYT Industry Standards

Performance Index Score

Base: All respondents, excludes 'unsure' and 'no response' (n = 631).

Great Southern

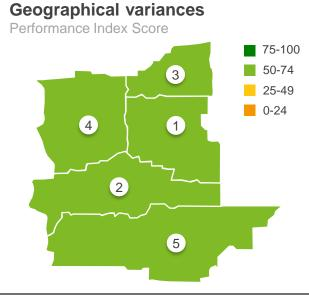
Industry High

Industry Average



Services and facilities for families and children





\ \ \ \ \ \ \ \ \ \ \ \ \ \ \ \ \ \ \ \	V
Location	
1 Shire of Broomehill Tambellup	50
2 Shire of Cranbrook	50
3 Shire of Katanning	54
4 Shire of Kojonup	53
5 Shire of Plantagenet	51
Live in a township	52
Live in a rural area	51

Community variances

Performance Index Score

Performance Index	Score	
	Great Southern	52
	Industry High	68
	Industry Average	54

Gender		Age of children	
Male	56	0-4 years	44
Female	48	5-11 years	45
Age		12-17 years	45
18-34 years	49	18+ years	51
35-49 years	48	No children	56
50-64 years	49	No children	56
65+ years	60		

Disability & culture			
Disability	50		
First Nations	45		
Mainly speak LOTE#	50		
Homeownership			
Homeowner	51		

Renting / other

Q. How would you rate performance in the following areas?

MARKYT Industry Standards

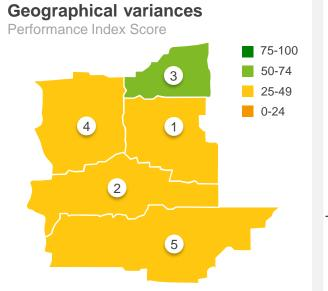
Base: All respondents, excludes 'unsure' and 'no response' (n = 682).

* Positive Rating = excellent, good + okay # Small base size (<20 respondents)

Youth services and facilities







/ / / / / / / / / / / / / / / / / / / /	V
Location	
1 Shire of Broomehill Tambellup	39
2 Shire of Cranbrook	37
3 Shire of Katanning	50
4 Shire of Kojonup	44
5 Shire of Plantagenet	46
Live in a township	46
Live in a rural area	45

Community variances

Performance Index Score

Gender		Age of children	
Male	50	0-4 years	35
Female	41	5-11 years	36
Age		12-17 years	33
18-34 years	38	18+ years	43
35-49 years	39	No children	51
50-64 years	46	NO CHILOTOTI	31
65+ years	56		

Disability & culture			
Disability	41		
First Nations	39		
Mainly speak LOTE#	43		
Homeownership			
Homeowner	45		

Renting / other

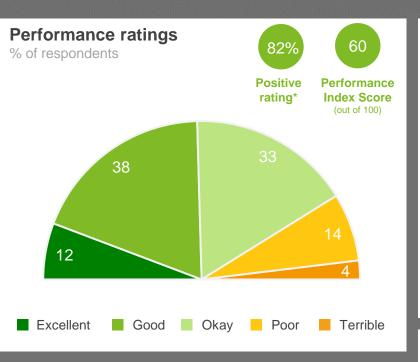
Q. How would you rate performance in the following areas?

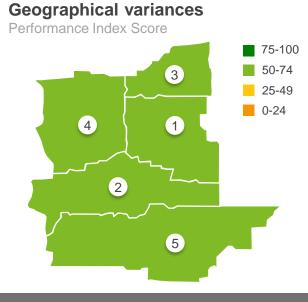
Base: All respondents, excludes 'unsure' and 'no response' (n = 618).

* Positive Rating = excellent, good + okay # Small base size (<20 respondents)



Services, facilities and care for seniors





(11/)1	<i>V</i>
Location	
1 Shire of Broomehill Tambellup	52
2 Shire of Cranbrook	66
3 Shire of Katanning	55
4 Shire of Kojonup	59
5 Shire of Plantagenet	63
Live in a township	60
Live in a rural area	60

Community variances

Performance Index Score

ore		Gender
		Male
		Female
Great Southern	60	Age
Industry High	68	18-34 years
, 5		35-49 years
Industry Average	54	50-64 years
		65+ years

r		Age of children	
Male	62	0-4 years	61
Female	58	5-11 years	66
		12-17 years	61
3-34 years	62	18+ years	57
5-49 years	63	No children	58
)-64 years	55	. 13 01111011	50

61

Disability & culture		
Disability	55	
First Nations	57	
Mainly speak LOTE#	69	
Homeownership		
Homeowner	59	

Renting / other

Q. How would you rate performance in the following areas?

MARKYT Industry Standards

Performance Index Score

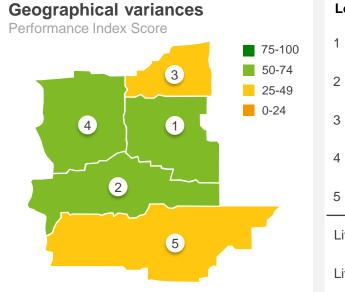
Base: All respondents, excludes 'unsure' and 'no response' (n = 700).

^{*} Positive Rating = excellent, good + okay # Small base size (<20 respondents)

Disability access and inclusion







\ \ \ \ /	/ V V
Location	
Shire of Broomehill Tambellup	52
2 Shire of Cranbrook	52
3 Shire of Katanning	48
4 Shire of Kojonup	51
5 Shire of Plantagenet	48
Live in a township	50
Live in a rural area	50

Community variances

Performance Index Score

Gender		Age of children		Disability & culture
Male	56	0-4 years	49	Disability
Female	45	5-11 years	54	First Nations
Age		12-17 years	45	Mainly speak LOTE#
18-34 years	50	18+ years	47	
35-49 years	51	No children	50	Homeownership
50-64 years	46	NO CHIIGIEN	50	Homeowner
65+ vears	52			Renting / other

	Renting / other	50
MARK	(YT 	58

Base: All respondents, excludes 'unsure' and 'no response' (n = 629).

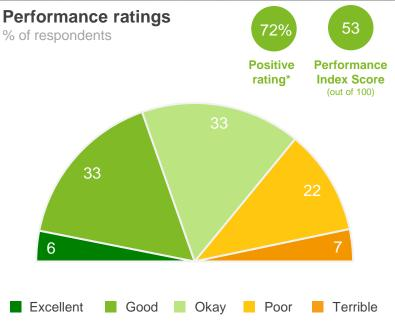
40

49

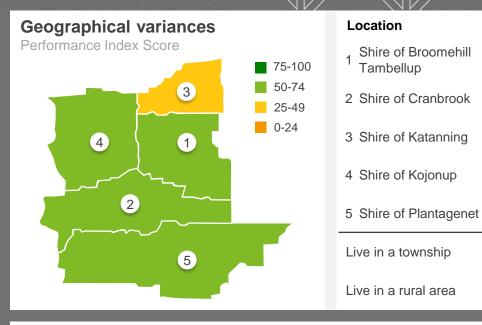
61

^{*} Positive Rating = excellent, good + okay # Small base size (<20 respondents)

Health and community services







Community variances

Performance Index Score

Gender		Age of children		Disability & culture
Male	56	0-4 years	50	Disability
Female	51	5-11 years	56	First Nations
Age		12-17 years	51	Mainly speak LOTE#
18-34 years	49	18+ years	47	Mairily speak LOTE
35-49 years	54	•		Homeownership
50-64 years	49	No children	55	Homeowner
65+ years	59			Renting / other

MARKŸT�

Base: All respondents, excludes 'unsure' and 'no response' (n = 772).

^{*} Positive Rating = excellent, good + okay # Small base size (<20 respondents)

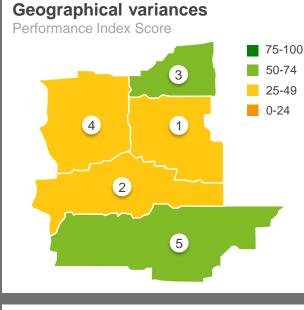
Public health and wellbeing programs and education

50

60

53





\ \ \ \ \	V V
Location	
1 Shire of Broomehill Tambellup	49
2 Shire of Cranbrook	49
3 Shire of Katanning	51
4 Shire of Kojonup	48
5 Shire of Plantagenet	50
Live in a township	50
Live in a rural area	50

Community variances

Performance Index Score

Gender		Age of children
Male	54	0-4 years
Female	47	5-11 years
Age		12-17 years
18-34 years	47	18+ years
35-49 years	50	No children
50-64 years	47	NO CHIIGIETI
65+ years	56	

Disability & culture		
Disability	45	
First Nations	55	
Mainly speak LOTE#	55	
Homeownership		
Homeowner	50	

Renting / other

Q. How would you rate performance in the following areas?

MARKYT Industry Standards

Performance Index Score

Base: All respondents, excludes 'unsure' and 'no response' (n = 702).

Great Southern

Industry Average

Industry High

* Positive Rating = excellent, good + okay # Small base size (<20 respondents)

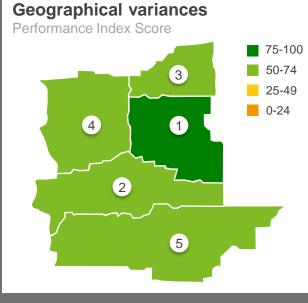
48 52

46

46 52

Sport and recreation facilities and services





Location	
1 Shire of Broomehill Tambellup	76
2 Shire of Cranbrook	58
3 Shire of Katanning	69
4 Shire of Kojonup	70
5 Shire of Plantagenet	74
Live in a township	71
Live in a rural area	71

Community variances

Performance Index Score

Gender		Age of children
Male	73	0-4 years
Female	69	5-11 years
Age		12-17 years
18-34 years	69	18+ years
35-49 years	68	No childrer
50-64 years	68	NO CHIIGIEI
65+ years	76	

Disability & culture			
Disability	69		
First Nations	59		
Mainly speak LOTE#	45		
Homeownership			
Homeowner	70		

Renting / other

Q. How would you rate performance in the following areas?

MARKYT Industry Standards

Performance Index Score

Base: All respondents, excludes 'unsure' and 'no response' (n = 762).

Great Southern

Industry Average

Industry High

70

79

65

* Positive Rating = excellent, good + okay # Small base size (<20 respondents)

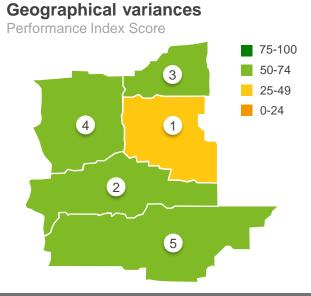
6567

65

67 72

Festivals, events, art and cultural activities





\ \ \ \ \ \ \ \ \ \ \ \ \ \ \ \ \ \ \	V
Location	
Shire of Broomehill Tambellup	41
2 Shire of Cranbrook	53
3 Shire of Katanning	72
4 Shire of Kojonup	50
5 Shire of Plantagenet	57
Live in a township	59
Live in a rural area	54

Community variances

Performance Index Score

Gender		Age of children
Male	57	0-4 years
Female	56	5-11 years
Age		12-17 years
18-34 years	55	18+ years
35-49 years	56	No children
50-64 years	55	NO CHIIGIEN
65+ years	60	

Disability & culture			
Disability	56		
First Nations	53		
Mainly speak LOTE#	55		
Homeownership			
Homeowner	56		
Renting / other	59		

Q. How would you rate performance in the following areas?

MARKYT Industry Standards

Performance Index Score

Base: All respondents, excludes 'unsure' and 'no response' (n = 769).

Great Southern

Industry Average

Industry High

56

75

61

* Positive Rating = excellent, good + okay # Small base size (<20 respondents)

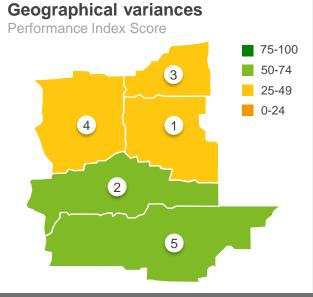
53

59

50

Community safety and crime prevention





Location	
1 Shire of Broomehill Tambellup	48
2 Shire of Cranbrook	62
3 Shire of Katanning	43
4 Shire of Kojonup	39
5 Shire of Plantagenet	55
Live in a township	47
Live in a rural area	52

Community variances

52 47

46

48

47 **54**

Performance Index Score

Gender
Male
Female
Age
18-34 years
35-49 years
50-64 years
65+ years

49

66

46

Age of children	
0-4 years	42
5-11 years	48
12-17 years	45
18+ years	49
No children	51

Disability & culture			
Disability	47		
First Nations	43		
Mainly speak LOTE#	61		
Homeownership			
Homeowner	49		
Renting / other	45		

Q. How would you rate performance in the following areas?

MARKYT Industry Standards

Performance Index Score

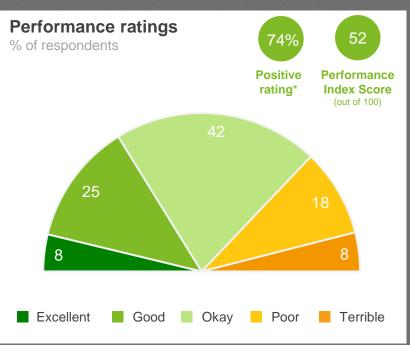
Base: All respondents, excludes 'unsure' and 'no response' (n = 754).

Great Southern

Industry Average

Industry High

Lighting of streets and public places





Geographical variances

\ \ \ \ \ \ \ \ \ \ \ \ \ \ \ \ \ \ \	V
Location	
Shire of Broomehill Tambellup	54
2 Shire of Cranbrook	54
3 Shire of Katanning	48
4 Shire of Kojonup	49
5 Shire of Plantagenet	54
Live in a township	51
Live in a rural area	54

75-100

50-74

25-49

Community variances

Performance Index Score

MARKYT Industry Standards Performance Index Score			
	Great Southern	52	
	Industry High	66	
	Industry Average	52	

Gender		Age of children	
Male	55	0-4 years	53
Female	49	5-11 years	50
Age		12-17 years	47
18-34 years	52	18+ years	53
35-49 years	52	,	
50-64 years	49	No children	53
65+ years	54		

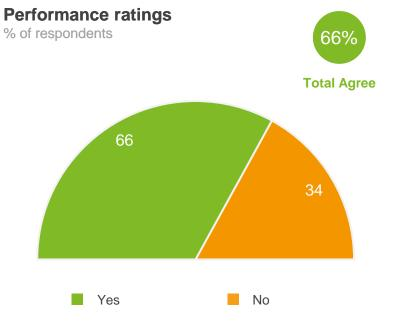
Disability & culture			
Disability	47		
First Nations	47		
Mainly speak LOTE#	53		
Homeownership			
Homeowner	52		
Renting / other	53		

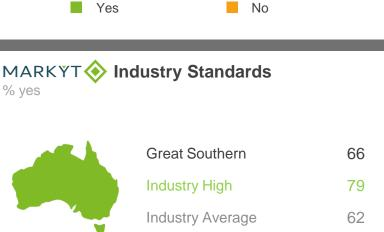
Q. How would you rate performance in the following areas?

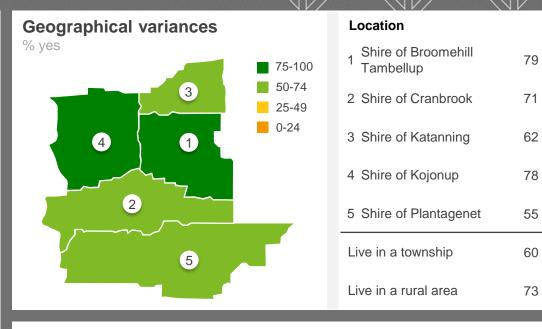
Base: All respondents, excludes 'unsure' and 'no response' (n = 745).

^{*} Positive Rating = excellent, good + okay # Small base size (<20 respondents)

Volunteering participation







Community variances

% yes

Gender	Age of children			Disability & culture	
Male	65	0-4 years	61	Disability	
Female	67	5-11 years	90	First Nations	
Age		12-17 years	82	Mainly speak LOTE#	
18-34 years	59	18+ years	75		
35-49 years	77	No children	59	Homeownership	
50-64 years	65	No children	59	Homeowner	
65+ years	62			Renting / other	

Q. Over the past 12 months, have you done any unpaid voluntary work? For example, welfare work, being on committees, coaching a sporting team, canteen duties, school P&C activities, etc. Base: All respondents, excludes 'no response' (n = 727).



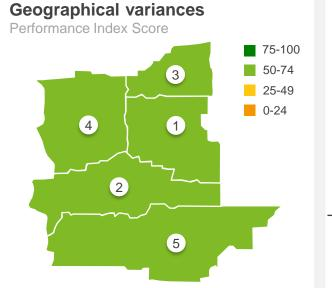
59 66

44

Volunteer recognition and support







Ż	\ \ \ \ \ \ \ \ \ \ \ \ \ \ \ \ \ \ \ \	V
	Location	
	1 Shire of Broomehill Tambellup	61
	2 Shire of Cranbrook	62
	3 Shire of Katanning	60
	4 Shire of Kojonup	60
	5 Shire of Plantagenet	65
	Live in a township	63
	Live in a rural area	60

Community variances

Performance Index Score

Gender		Age of children		Disability & culture	
Male	64	0-4 years	59	Disability	59
Female	61	5-11 years	65	First Nations	67
Age		12-17 years	59	Mainly speak LOTE#	66
18-34 years	58	18+ years	59		00
35-49 years	64	No children	63	Homeownership	
50-64 years	60	No children	03	Homeowner	62
65+ years	65			Renting / other	60

 $\ensuremath{\mathsf{Q}}.$ How would you rate performance in the following areas?

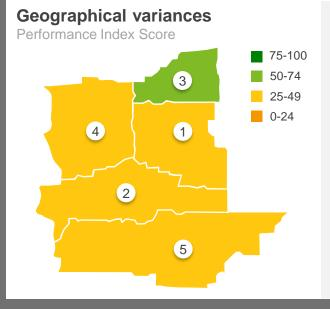
Base: All respondents, excludes 'unsure' and 'no response' (n = 731).



Planet

Efforts to promote and adopt sustainable practices to manage climate change





Location	
1 Shire of Broomehill Tambellup	46
2 Shire of Cranbrook	44
3 Shire of Katanning	52
4 Shire of Kojonup	49
5 Shire of Plantagenet	47
Live in a township	47
Live in a rural area	51

Community variances

Performance Index Score

	Great Southern	48
	Industry High	68
	Industry Average	49

Gender		Age of children	
Male	52	0-4 years	44
Female	44	5-11 years	52
Age		12-17 years	50
18-34 years	48	18+ years	48
35-49 years	49	No children	48
50-64 years	48	140 cilliaren	40
65+ years	49		

Disability & culture				
Disability	43			
First Nations	52			
Mainly speak LOTE#	54			
Homeownership				
Homeowner	49			
Renting / other	42			

Q. How would you rate performance in the following areas?

MARKYT Industry Standards

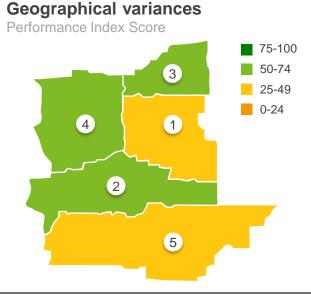
Performance Index Score

Base: All respondents, excludes 'unsure' and 'no response' (n = 577).



Conservation and environmental management





Age of children

0-4 years

5-11 years

12-17 years

18+ years

No children

48

52

52

52

51

Location	
1 Shire of Broomehill Tambellup	49
2 Shire of Cranbrook	51
3 Shire of Katanning	56
4 Shire of Kojonup	50
5 Shire of Plantagenet	49
Live in a township	52
Live in a rural area	50

Community variances

Performance Index Score

Gender		
Male	54	
Female	48	
Age		
18-34 years	53	
35-49 years	52	
50-64 years	49	
65+ years	50	

51

67

52

Disability & culture
Disability
First Nations
Mainly speak LOTE#
Homeownership
Homeowner

Renting / other

Q. How would you rate performance in the following areas?

MARKYT Industry Standards

Performance Index Score

Base: All respondents, excludes 'unsure' and 'no response' (n = 637).

Great Southern

Industry Average

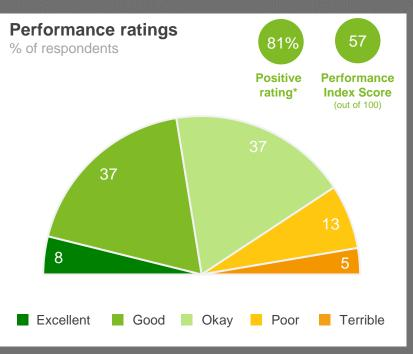
Industry High

* Positive Rating = excellent, good + okay # Small base size (<20 respondents)

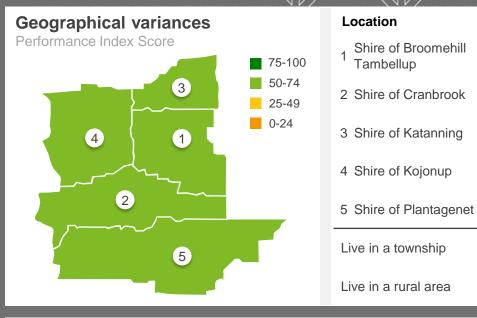
58

50

Waste management







Community variances

Performance Index Score

Gender		Age of children		Disability & culture	
Male	60	0-4 years	58	Disability	52
Female	55	5-11 years	58	First Nations	49
Age		12-17 years	53	Mainly speak LOTE#	55
18-34 years	58	18+ years	52		
35-49 years	56	No children	E0	Homeownership	
50-64 years	54	No children	58	Homeowner	57
65+ years	62			Renting / other	62

 $\ensuremath{\mathsf{Q}}.$ How would you rate performance in the following areas?

Base: All respondents, excludes 'unsure' and 'no response' (n = 743).

* Positive Rating = excellent, good + okay # Small base size (<20 respondents)



56

57

54

62

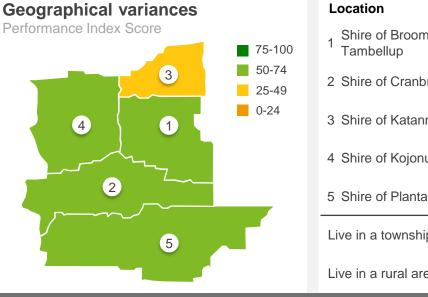
56

60

Animal management (dogs and cats)







Location	200000000
1 Shire of Broomehill Tambellup	54
2 Shire of Cranbrook	60
3 Shire of Katanning	44
4 Shire of Kojonup	52
5 Shire of Plantagenet	55
Live in a township	52
Live in a rural area	54

Community variances

Performance Index Score

Gender		Age of children		Disability & culture	
Male	55	0-4 years	55	Disability	
Female	51	5-11 years	57	First Nations	
Age		12-17 years	50	Mainly speak LOTE#	
18-34 years	55	18+ years	45		
35-49 years	52	No children	52	Homeownership Homeowner	
50-64 years	50	No children	52		
65+ years	53			Renting / other	

Disability & culture						
Disability	51					
First Nations	46					
Mainly speak LOTE#	57					
Homeownership						
Homeowner	53					
Renting / other	50					

Q. How would you rate performance in the following areas?

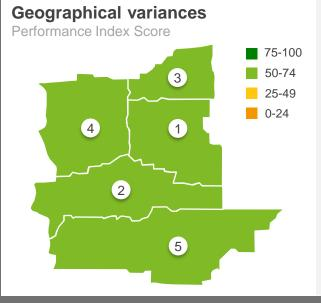
Base: All respondents, excludes 'unsure' and 'no response' (n = 699).



Natural disaster management

(education, prevention and relief for fire, floods, etc)





Location					
Shire of Broomehill Tambellup	58				
2 Shire of Cranbrook	60				
3 Shire of Katanning	55				
4 Shire of Kojonup	58				
5 Shire of Plantagenet	56				
Live in a township					
Live in a rural area					

Community variances

Performance Index Score

Gender		Age of children		Disability & culture	
Male	60	0-4 years	53	Disability	
Female	54	5-11 years	57	First Nations	
Age		12-17 years	55	Mainly speak LOTE#	
18-34 years	61	18+ years	55		
35-49 years	55	,		Homeownership	
50-64 years	56	No children	58		
65+ years	58			Renting / other	



Q. How would you rate performance in the following areas?

Base: All respondents, excludes 'unsure' and 'no response' (n = 624).

* Positive Rating = excellent, good + okay # Small base size (<20 respondents)



52

53

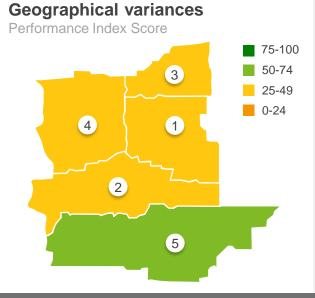
63

57

Place

Managing responsible growth and development





\ \ \ \ \ \ \ \ \ \ \ \ \ \ \ \ \ \ \ \	
Location	
1 Shire of Broomehill Tambellup	48
2 Shire of Cranbrook	42
3 Shire of Katanning	45
4 Shire of Kojonup	41
5 Shire of Plantagenet	50
Live in a township	46
Live in a rural area	46

Community variances

Performance Index Score

Performance Index		
	Great Southern	46
	Industry High	58
	Industry Average	45

MARKYT Industry Standards

Gender		Age of children	
Male	47	0-4 years	47
Female	45	5-11 years	41
Age		12-17 years	38
18-34 years	50	18+ years	45
35-49 years	42	10+ years	40
,		No children	47
50-64 years	44		
65+ years	49		

Disability & culture				
Disability	44			
First Nations	49			
Mainly speak LOTE#	49			
Homeownership				
Homeowner	45			
Renting / other	51			

Q. How would you rate performance in the following areas?

Base: All respondents, excludes 'unsure' and 'no response' (n = 635).

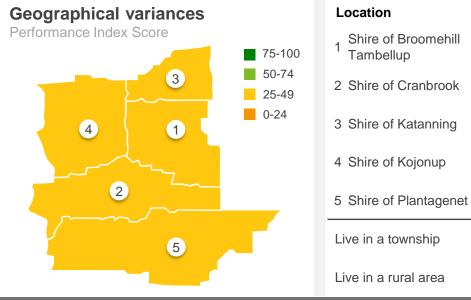
* Positive Rating = excellent, good + okay # Small base size (<20 respondents)



Planning and building approvals







Community variances

Performance Index Score

Disability & c		Age of children		Gender
D	43	0-4 years	43	Male
First I	37	5-11 years	40	Female
Mainly speak	31	12-17 years		Age
,	43	18+ years	43	18-34 years
Homeowners	42	No children	37	35-49 years
Hom	42	NO CHIIGIEH	40	50-64 years
Renting			46	65+ years

Disability & culture					
Disability	37				
First Nations	41				
Mainly speak LOTE# 44					
Homeownership					
Homeowner	41				
Renting / other	44				

47

42

40

39

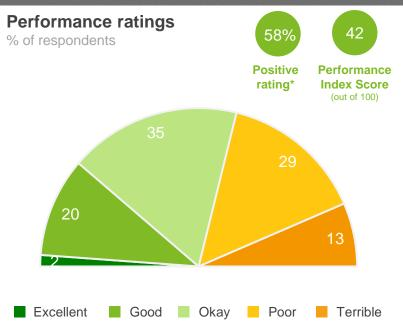
42

41

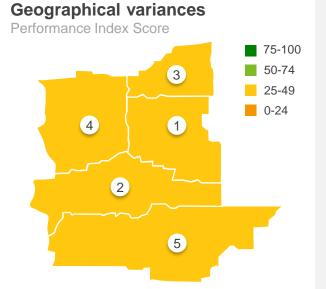
Base: All respondents, excludes 'unsure' and 'no response' (n = 587).

^{*} Positive Rating = excellent, good + okay # Small base size (<20 respondents)

Access to housing that meets your needs







\ \ \ \ \ \ \ \ \ \ \ \ \ \ \ \ \ \ \ \			
Location			
1 Shire of Broomehill Tambellup	42		
2 Shire of Cranbrook	38		
3 Shire of Katanning	39		
4 Shire of Kojonup	44		
5 Shire of Plantagenet	45		
Live in a township	43		
Live in a rural area 43			

Community variances

Performance Index Score

Gender		Age of children		Disability & culture
Male	46	0-4 years	35	Disability
Female	39	5-11 years	37	First Nations
Age		12-17 years	33	Mainly speak LOTE#
18-34 years	38	18+ years	37	
35-49 years	36	No children	48	Homeownership
50-64 years	44	No children	40	Homeowner
65+ years	52			Renting / other

Base: All respondents, excludes 'unsure' and 'no response' (n = 568).

40

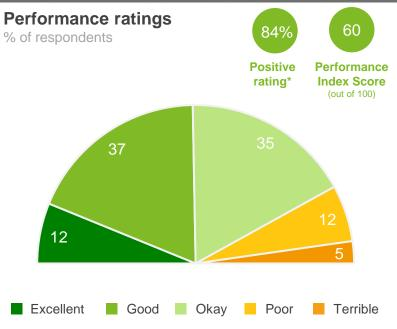
36

47

44

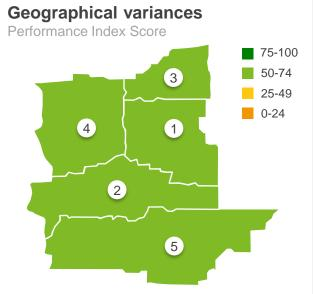
^{*} Positive Rating = excellent, good + okay # Small base size (<20 respondents)

Preserving and promoting local history and heritage





58



\ \ \ \ \ \ \ \ \	ν
Location	
1 Shire of Broomehill Tambellup	58
2 Shire of Cranbrook	52
3 Shire of Katanning	61
4 Shire of Kojonup	62
5 Shire of Plantagenet	62
Live in a township	60
Live in a rural area	61

Community variances

Performance Index Score

Gender		Age of children		Disability & culture
Male	62	0-4 years	59	Disability
Female	60	5-11 years	62	First Nations
Age		12-17 years	59	Mainly speak LOTE#
18-34 years	62	18+ years	65	• •
35-49 years	58	·		Homeownership
50-64 years	59	No children	60	Homeowner
65+ years	63			Renting / other

 $\ensuremath{\mathsf{Q}}.$ How would you rate performance in the following areas?

MARKYT Industry Standards

Performance Index Score

Base: All respondents, excludes 'unsure' and 'no response' (n = 731).

Great Southern

Industry Average

Industry High

60

67

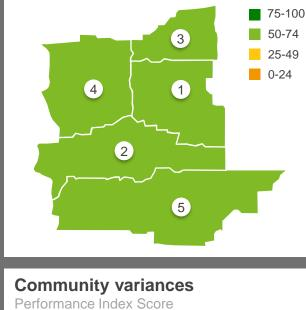
49

60

^{*} Positive Rating = excellent, good + okay # Small base size (<20 respondents)

Community buildings and halls





Geographical variances

Performance Index Score

\ \ \ \ \ \ \ \ \ \ \ \ \ \ \ \ \ \ \ \	V
Location	
1 Shire of Broomehill Tambellup	62
2 Shire of Cranbrook	60
3 Shire of Katanning	60
4 Shire of Kojonup	55
5 Shire of Plantagenet	55
Live in a township	59
Live in a rural area	55

Gender		Age of children		Disability & culture
Male	60	0-4 years	53	Disability
Female	55	5-11 years	57	First Nations
Age		12-17 years	55	Mainly speak LOTE#
18-34 years	57	18+ years	60	, ,
35-49 years	56	No children		Homeownership
50-64 years	56	No children	58	Homeowner
65+ years	58			Renting / other



MARKYT Industry Standards

Base: All respondents, excludes 'unsure' and 'no response' (n = 767).

55

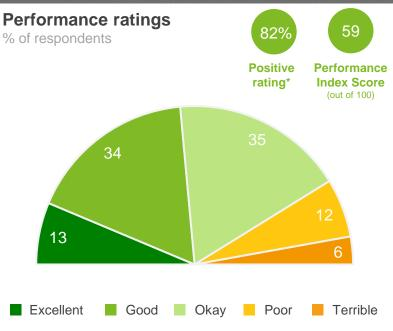
67

60

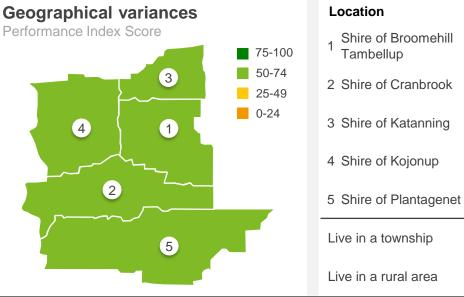
57

^{*} Positive Rating = excellent, good + okay # Small base size (<20 respondents)

Public toilets







Community variances

Performance Index Score

Gender		Age of children		Disability & culture	
Male	62	0-4 years	55	Disability	53
Female	58	5-11 years	60	First Nations	47
Age		12-17 years	59	Mainly speak LOTE#	65
18-34 years	57	18+ years	60		
35-49 years	61	No children	60	Homeownership	
50-64 years	59	No criliaren	00	Homeowner	59
65+ years	60			Renting / other	63

 $\ensuremath{\mathsf{Q}}.$ How would you rate performance in the following areas?

MARKYT Industry Standards

Performance Index Score

Base: All respondents, excludes 'unsure' and 'no response' (n = 759).

Great Southern

Industry Average

Industry High

* Positive Rating = excellent, good + okay # Small base size (<20 respondents)

59

70

58

64

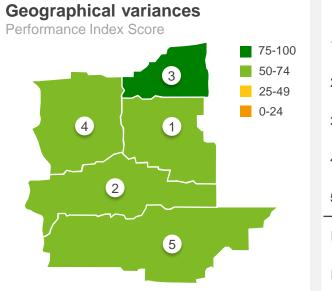
54

62

Playgrounds, parks and reserves







Location	
Shire of Broomehill Tambellup	57
2 Shire of Cranbrook	68
3 Shire of Katanning	78
4 Shire of Kojonup	67
5 Shire of Plantagenet	61
Live in a township	67
Live in a rural area	65

Community variances

Performance Index Score

Gender		Age of children		Disability & culture
Male	69	0-4 years	56	Disability
Female	63	5-11 years	59	First Nations
Age		12-17 years	62	Mainly speak LOTE [#]
18-34 years	60	18+ years	73	Mainly Speak 2012
35-49 years	65	10+ years	73	Homeownership
50-64 years	68	No children	69	Homeowner
65+ years	69			Renting / other

Disability	63	
First Nations	66	
Mainly speak LOTE#	65	
Homeownership		
Homeowner	66	
Renting / other	68	

Q. How would you rate performance in the following areas?

Base: All respondents, excludes 'unsure' and 'no response' (n = 771).

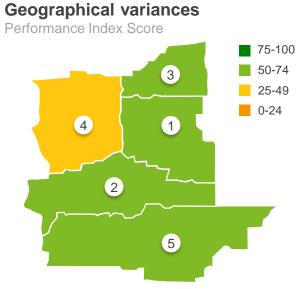
^{*} Positive Rating = excellent, good + okay # Small base size (<20 respondents)

Streetscapes, trees and verges





53



(11/)	<i>V</i>
Location	
1 Shire of Broomehill Tambellup	62
2 Shire of Cranbrook	52
3 Shire of Katanning	50
4 Shire of Kojonup	47
5 Shire of Plantagenet	60
Live in a township	51
Live in a rural area	58

Community variances

Performance Index Score

Gender		Age of children		Disability & culture
Male	59	0-4 years	51	Disability
Female	51	5-11 years	53	First Nations
Age		12-17 years	54	Mainly speak LOTE#
18-34 years	55	18+ years	54	
35-49 years	56	·		Homeownership
50-64 years	54	No children	55	Homeowner
65+ years	54			Renting / other

Q. How would you rate performance in the following areas?

MARKYT Industry Standards

Performance Index Score

Base: All respondents, excludes 'unsure' and 'no response' (n = 780).

Great Southern

Industry Average

Industry High

* Positive Rating = excellent, good + okay # Small base size (<20 respondents)



48

59

50

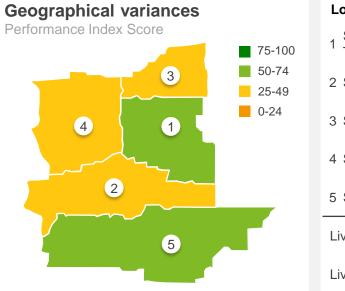
54

61

Footpaths, trails and cycleways







\ \ \ \ \ \ \ \ \ \ \ \ \ \ \ \ \ \ \	V
Location	
1 Shire of Broomehill Tambellup	54
2 Shire of Cranbrook	48
3 Shire of Katanning	44
4 Shire of Kojonup	44
5 Shire of Plantagenet	53
Live in a township	45
Live in a rural area	54

Community variances

Performance Index Score

Gender		Age of children		Disability & culture
Male	54	0-4 years	47	Disability
Female	44	5-11 years	45	First Nations
Age		12-17 years	42	Mainly speak LOTE#
18-34 years	52	18+ years	49	
35-49 years	49	No children	50	Homeownership
50-64 years	47	No children	50	Homeowner
65+ years	49			Renting / other

MARKYT�

Base: All respondents, excludes 'unsure' and 'no response' (n = 767).

40

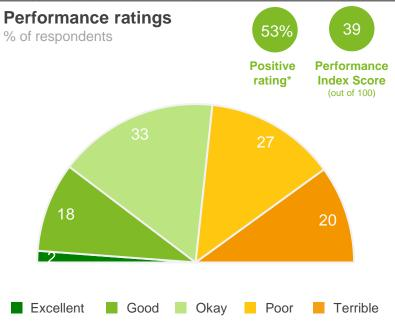
53

62

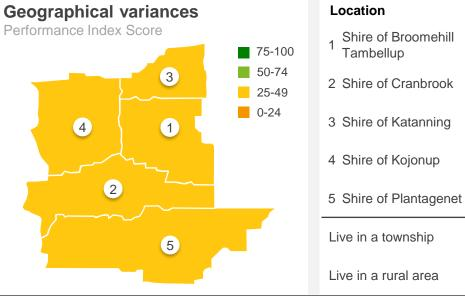
48

^{*} Positive Rating = excellent, good + okay # Small base size (<20 respondents)

Local roads







Community variances

Performance Index Score

Gender		Age of children		Disability & culture
Male	41	0-4 years	38	Disability
Female	38	5-11 years	36	First Nations
Age		12-17 years	28	Mainly speak LOTE#
18-34 years	38	18+ years	34	•
35-49 years	36	No children	41	Homeownership
50-64 years	38	No criliaren	41	Homeowner
65+ years	43			Renting / other

Q. How would you rate performance in the following areas? **MARKYT** Base: All respondents, excludes 'unsure' and 'no response' (n = 783). * Positive Rating = excellent, good + okay # Small base size (<20 respondents)

41

41

37

30

45

43

33

34

35

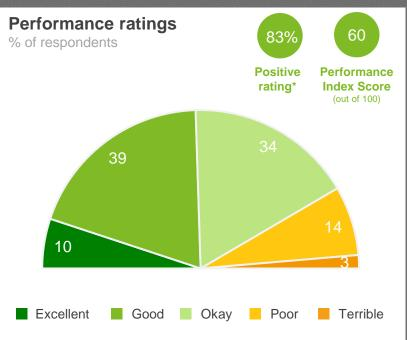
43

39

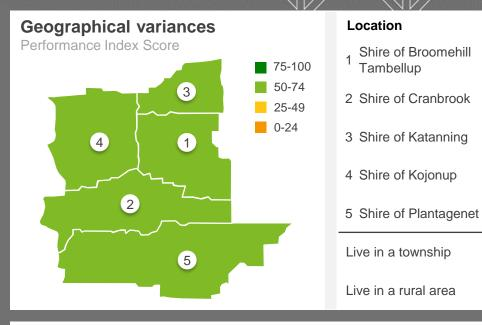
41

Prosperity

Place to work or operate a business







Community variances

Performance Index Score

Gender		Age of children		Disability & culture	
Male	62	0-4 years	55	Disability	54
Female	59	5-11 years	59	First Nations	57
Age		12-17 years	57	Mainly speak LOTE#	60
18-34 years	59	18+ years	61		
35-49 years	58	No children	61	Homeownership	
50-64 years	58	No ciliaren	01	Homeowner	60
65+ years	66			Renting / other	57

 $\ensuremath{\mathsf{Q}}.$ How would you rate performance in the following areas?

Base: All respondents, excludes 'unsure' and 'no response' (n = 742).

* Positive Rating = excellent, good + okay # Small base size (<20 respondents)



57

56

60

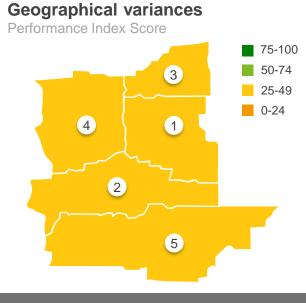
62

61

58

Economic development and job creation





\NV/ \N	ν
Location	
Shire of Broomehill Tambellup	30
2 Shire of Cranbrook	36
3 Shire of Katanning	45
4 Shire of Kojonup	37
5 Shire of Plantagenet	39
Live in a township	40
Live in a rural area	37

Community variances

Performance Index Score

	Ge
39	Ag
56	
43	

ender		Age of children	
Male	40	0-4 years	37
Female	37	5-11 years	35
ge		12-17 years	31
18-34 years	43	18+ years	32
35-49 years	33	No children	41
50-64 years	36		
65+ years	44		

Disability & culture			
Disability	34		
First Nations	38		
Mainly speak LOTE#	47		
Homeownership			
Homeowner	39		
Renting / other	37		

Q. How would you rate performance in the following areas?

MARKYT Industry Standards

Performance Index Score

Base: All respondents, excludes 'unsure' and 'no response' (n = 600).

Great Southern

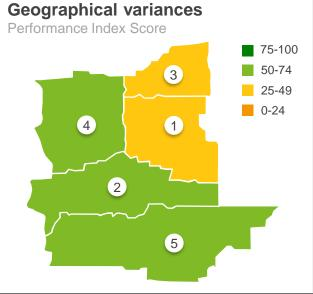
Industry Average

Industry High

* Positive Rating = excellent, good + okay # Small base size (<20 respondents)

Agriculture development and support services





53

50

41

47

53

\ \ \ \ \ \ \ \ \ \ \ \ \ \ \ \ \ \ \	V
Location	
1 Shire of Broomehill Tambellup	47
2 Shire of Cranbrook	54
3 Shire of Katanning	49
4 Shire of Kojonup	50
5 Shire of Plantagenet	53
Live in a township	56
Live in a rural area	46

Community variances

Performance Index Score

	Gender		Age of children
	Male	51	0-4 years
5.4	Female	52	5-11 years
51	Age		12-17 years
55	18-34 years	53	18+ years
	35-49 years	45	No children
48	50-64 years	52	No criliaren
	65+ years	55	

Disability & culture				
Disability	51			
First Nations	39			
Mainly speak LOTE#	51			
Homeownership				
Homeowner	50			

Renting / other

Q. How would you rate performance in the following areas?

MARKYT Industry Standards

Performance Index Score

Base: All respondents, excludes 'unsure' and 'no response' (n = 573).

Great Southern

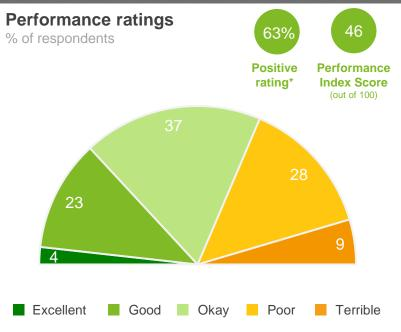
Industry High

Industry Average

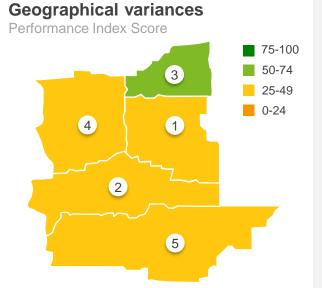
* Positive Rating = excellent, good + okay # Small base size (<20 respondents)



Development and activation of your local town centre







\ \ \ \ \ \ \ \ \ \ \ \ \ \ \ \ \ \ \ \	V
Location	
Shire of Broomehill Tambellup	49
2 Shire of Cranbrook	36
3 Shire of Katanning	54
4 Shire of Kojonup	38
5 Shire of Plantagenet	49
Live in a township	46
Live in a rural area	46

Community variances

Performance Index Score

Gender		Age of children		Disability & culture
Male	48	0-4 years	44	Disability
Female	44	5-11 years	45	First Nations
Age		12-17 years	43	Mainly speak LOTE#
18-34 years	48	18+ years	42	
35-49 years	45	No children	48	Homeownership
50-64 years	43	NO Children	40	Homeowner
65+ years	48			Renting / other

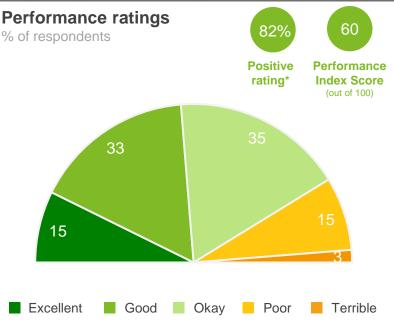
Disability & culture				
Disability	45			
First Nations	48			
Mainly speak LOTE#	48			
Homeownership				
Homeowner	46			
Renting / other	47			

Q. How would you rate performance in the following areas?

Base: All respondents, excludes 'unsure' and 'no response' (n = 690).

* Positive Rating = excellent, good + okay # Small base size (<20 respondents)

Place to visit






60

85

67



75-100

50-74

25-49 0-24

> **49** 57

52

56 64

Community variances

Geographical variances

3

1

5

Performance Index Score

4

2

Performance Index Score

Gender		Age of children
Male	62	0-4 years
Female	59	5-11 years
Age		12-17 years
18-34 years	55	18+ years
35-49 years	56	No children
50-64 years	60	NO CHIIGIEH
65+ years	70	

Disability & culture				
Disability	60			
First Nations	67			
Mainly speak LOTE#	59			
Homeownership				
Homeowner	61			

Renting / other

Q. How would you rate performance in the following areas?

MARKYT Industry Standards

Performance Index Score

Base: All respondents, excludes 'unsure' and 'no response' (n = 808).

Great Southern

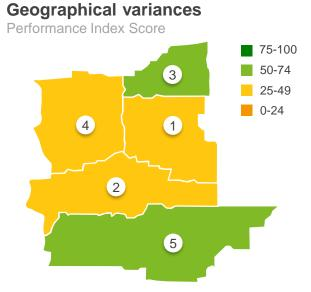
Industry Average

Industry High

* Positive Rating = excellent, good + okay # Small base size (<20 respondents)

Tourism attractions and destination marketing





() / / / / / / / / / / / / / / / / / /	<i>V</i>
Location	
1 Shire of Broomehill Tambellup	41
2 Shire of Cranbrook	40
3 Shire of Katanning	55
4 Shire of Kojonup	43
5 Shire of Plantagenet	56
Live in a township	52
Live in a rural area	49

Community variances

Performance Index Score

Performance Index S	core	
	Great Southern	50
	Industry High	65
	Industry Average	47

Gender		Age of children		
Male	51	0-4 years	46	
Female	50	5-11 years	51	
Age		12-17 years	47	
18-34 years	50	18+ years	48	_
35-49 years	49	No children	52	ŀ
50-64 years	48	No children	52	
65+ years	53			

Disability & culture	
Disability	48
First Nations	50
Mainly speak LOTE#	48
Homeownership	
Homeowner	51

Renting / other

Q. How would you rate performance in the following areas?

MARKYT Industry Standards

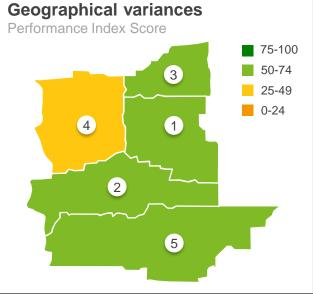
Base: All respondents, excludes 'unsure' and 'no response' (n = 735).



^{*} Positive Rating = excellent, good + okay # Small base size (<20 respondents)

Telecommunications and internet services





Age of children

0-4 years

5-11 years

12-17 years

18+ years

No children

54

50

44

47

52

/ / / / / / / / / / / / / / / / / / / /	V
Location	
1 Shire of Broomehill Tambellup	50
2 Shire of Cranbrook	52
3 Shire of Katanning	51
4 Shire of Kojonup	49
5 Shire of Plantagenet	54
Live in a township	56
Live in a rural area	45

Community variances

Performance Index Score

Gender		
Male	50	
Female	54	
Age		
18-34 years	55	
35-49 years	49	
50-64 years	48	
65+ years	55	

Condor

52

54

44

Disability & culture	
Disability	47
First Nations	42
Mainly speak LOTE#	42
Homeownership	
Homeowner	52

Renting / other

Q. How would you rate performance in the following areas?

MARKYT Industry Standards

Performance Index Score

Base: All respondents, excludes 'unsure' and 'no response' (n = 723).

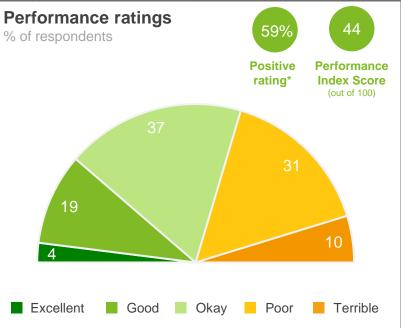
Great Southern

Industry Average

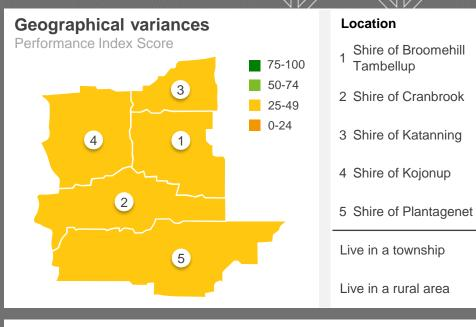
Industry High

* Positive Rating = excellent, good + okay # Small base size (<20 respondents)

Access to education, training and life-long learning opportunities







Community variances

Performance Index Score

Gender		Age of children		Disability & culture
Male	46	0-4 years	37	Disability
Female	43	5-11 years	42	First Nations
Age		12-17 years	37	Mainly speak LOTE#
18-34 years	43	18+ years	34	
35-49 years	39	No children	48	Homeownership
50-64 years	45	No children	40	Homeowner
65+ years	50			Renting / other

Q. How would you rate performance in the following areas?

Base: All respondents, excludes 'unsure' and 'no response' (n = 635).

* Positive Rating = excellent, good + okay # Small base size (<20 respondents)

39

40

47

37

49

45

43

39

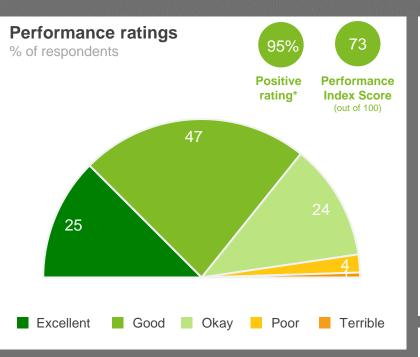
39

44

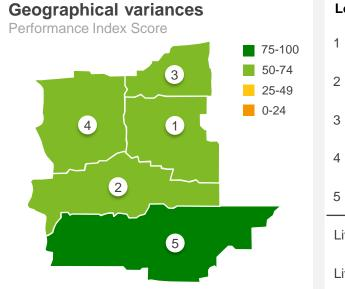
45

37

Library services







Location	
1 Shire of Broomehill Tambellup	68
2 Shire of Cranbrook	61
3 Shire of Katanning	72
4 Shire of Kojonup	72
5 Shire of Plantagenet	78
Live in a township	73
Live in a rural area	73

Community variances

Performance Index Score

Gender		Age of children		Disability & culture
Male	71	0-4 years	75	Disability
Female	75	5-11 years	74	First Nations
Age		12-17 years	67	Mainly speak LOTE#
18-34 years	71	18+ years	72	, ,
35-49 years	73	·		Homeownership
50-64 years	71	No children	73	Homeowner
65+ years	76			Renting / other

Q. How would you rate performance in the following areas?

Base: All respondents, excludes 'unsure' and 'no response' (n = 706).

70

68

56

73

^{*} Positive Rating = excellent, good + okay # Small base size (<20 respondents)

Overview of Community Variances

Summary of community variances

		ASSESSMENT	ACCESSION 19	(500)255039	ASSESSMENT		ASSESSMENT	ASSESSMENT	Association	ACCESSORY		ASSESSMENT	AND DESCRIPTION OF	Assessment	NV	Annual Property	-		NV	and the same of th	AND DESCRIPTION OF THE PARTY OF	A STATE OF THE PARTY OF THE PAR	N V	ASSESSMENT
	Total	Homeowner	Renting / other	Male	Female	No children	Have child 0-4	Have child 5-11	Have child 12-17	Have child 18+	18-34 years	35-49 years	50-64 years	65+ years	Disability	First Nations	LOTE#	Townsite	Rural area	Broomehill Tambellup	Cranbrook	Katanning	Kojonup	Plantagenet
Place to live	72	73	70	75	70	75	67	71	66	69	69	71	71	76	68	65	69	71	73	75	72	64	68	78
PERFORMANCE																								
Governing organisation	49	49	49	49	49	51	39	45	42	48	43	47	46	57	45	44	50	50	46	56	52	47	41	52
Value for money from rates	41	42	32	42	41	45	33	37	34	37	34	39	41	49	38	34	44	43	40	48	46	35	31	48
Council's leadership	47	48	39	50	46	49	41	50	44	51	43	49	44	53	44	41	52	49	47	56	47	54	42	46
Advocacy and lobbying	43	43	37	45	41	45	39	44	39	45	41	42	41	48	39	36	54	45	43	45	46	48	37	43
Consultation	38	38	37	40	37	40	32	39	36	38	35	37	36	44	34	31	48	39	37	49	39	40	34	37
Communication	42	43	40	45	41	44	38	42	39	44	41	39	43	46	37	31	47	44	42	52	44	43	40	41
Embracing change, innovation and technology	45	46	42	47	43	47	40	44	42	45	43	43	45	49	40	47	50	46	44	52	42	48	42	45
Customer service	57	58	50	58	56	59	54	51	51	58	54	53	58	61	54	53	46	57	58	59	64	45	55	62
Shire's website	52	53	48	53	52	53	50	52	50	50	50	54	52	54	52	51	60	53	53	55	54	53	47	54
Shire's newsletter	55	55	51	57	54	57	45	55	54	49	55	55	54	57	52	59	71	54	57	66	65	56	50	50
Social media presence	48	48	44	48	48	47	47	50	45	44	51	48	46	46	44	50	54	48	48	51	56	47	41	49
SENTIMENT (% agree)																								
Developed and communicated clear vision for the area	24	24	24	27	22	29	27	14	14	15	22	23	21	29	16	15	25	28	21	41	28	21	17	25
Has a good understanding of community need	27	27	29	32	24	31	26	20	19	29	25	29	22	33 ^J	21	13	₁ 29 ¹	30	27	36	34	24	20	29

Summary of community variances

		Accessor	ACCOUNT	40000000	ASSESSED	- AND DESCRIPTION OF	ASSESSED	ASSESSED	ASSESSMENT	ADDRESS	1000000000	SHIP SHIP			VV				NV.	ATTENDED		ALCOHOL: N	WAR NOT THE OWNER.	ASSESSMEN
	Total	Homeowner	Renting / other	Male	Female	No children	Have child 0-4	Have child 5-11	Have child 12-17	Have child 18+	18-34 years	35-49 years	50-64 years	65+ years	Disability	First Nations	LOTE#	Townsite	Rural area	Broomehill Tambellup	Cranbrook	Katanning	Kojonup	Plantagenet
PEOPLE																								
Youth services and facilities	45	45	40	50	41	51	35	36	33	43	38	39	46	56	41	39	43	46	45	39	37	50	44	46
Family and children services and facilities	52	51	56	56	48	56	44	45	45	51	49	48	49	60	50	45	50	52	51	50	50	54	53	51
Seniors' services, facilities and care	60	59	64	62	58	58	61	66	61	57	62	63	55	61	55	57	69	60	60	52	66	55	59	63
Disability access and inclusion	50	50	50	56	45	50	49	54	45	47	50	51	46	52	40	49	61	50	50	52	52	48	51	48
Respect for First Nations peoples	64	63	69	67	61	61	64	67	69	65	66	67	61	62	58	50	64	63	66	59	57	69	71	58
Volunteer recognition and support	62	62	60	64	61	63	59	65	59	59	58	64	60	65	59	67	66	63	60	61	62	60	60	65
Health and community services	53	54	44	56	51	55	50	56	51	47	49	54	49	59	50	64	58	53	53	53	54	49	51	55
Public health/wellbeing programs & education	50	50	48	54	47	52	48	52	46	46	47	50	47	56	45	55	55	50	50	49	49	51	48	50
Sport and recreation facilities and services	70	70	75	73	69	72	65	67	65	67	69	68	68	76	69	59	45	71	71	76	58	69	70	74
Festivals, events, art and cultural activities	56	56	59	57	56	59	53	59	50	54	55	56	55	60	56	53	55	59	54	41	53	72	50	57
Community safety and crime prevention	49	49	45	52	47	51	42	48	45	49	46	48	47	54	47	43	61	47	52	48	62	43	39	55
Lighting of streets and public places	52	52	53	55	49	53	53	50	47	53	52	52	49	54	47	47	53	51	54	54	54	48	49	54
PLANET																								
Sustainable practices / climate change	48	49	42	52	44	48	44	52	50	48	48	49	48	49	43	52	54	47	51	46	44	52	49	47
Conservation and environmental management	51	50	55	54	48	51	48	52	52	52	53	52	49	50	46	48	58	52	50	49	51	56	50	49
Waste management services	57	57	62	60	55	58	58	58	53	52	58	56	54	62	52	49	55	60	55	56	57	54	62	56
Animal management (dogs and cats)	52	53	50	55	51	52	55	57	50	45	55	52	50	53	51	46	57	52	54	54	60	44	52	55
Natural disaster management	57	57	62	60	54	58	53	57	55	55	61	55	56	58	52	53	63	56	58	58	60	55	58	56
4																								,

Summary of community variances

	Total	Homeowner	Renting / other	Male	Female	No children	Have child 0-4	Have child 5-11	Have child 12-17	Have child 18+	18-34 years	35-49 years	50-64 years	65+ years	Disability	First Nations	LOTE#	Townsite	Rural area	Broomehill Tambellup	Cranbrook	Katanning	Kojonup	Plantagenet
PLACE																								
Managing responsible growth & development	46	45	51	47	45	47	47	41	38	45	50	42	44	49	44	49	49	46	46	48	42	45	41	50
Planning and building approvals	41	41	44	43	40	42	43	37	31	43	43	37	40	46	37	41	44	41	40	47	42	40	39	42
Housing	42	44	32	46	39	48	35	37	33	37	38	36	44	52	40	36	47	43	43	42	38	39	44	45
Local history and heritage	60	60	61	62	60	60	59	62	59	65	62	58	59	63	60	67	49	60	61	58	52	61	62	62
Community buildings and halls	57	57	60	60	55	58	53	57	55	60	57	56	56	58	55	67	60	59	55	62	60	60	55	55
Public toilets	59	59	63	62	58	60	55	60	59	60	57	61	59	60	53	47	65	62	57	59	70	58	64	54
Playgrounds, parks and reserves	66	66	68	69	63	69	56	59	62	73	60	65	68	69	63	66	65	67	65	57	68	78	67	61
Streetscapes, trees and verges	54	54	61	59	51	55	51	53	54	54	55	56	54	54	48	59	50	51	58	62	52	50	47	60
Footpaths, trails and cycleways	49	48	58	54	44	50	47	45	42	49	52	49	47	49	40	53	62	45	54	54	48	44	44	53
Local roads	39	39	41	41	38	41	38	36	28	34	38	36	38	43	34	35	43	43	33	41	41	37	30	45
PROSPERITY																								
Place to work or operate a business	60	60	57	62	59	61	55	59	57	61	59	58	58	66	54	57	60	58	62	57	56	60	62	61
Economic development and job creation	39	39	37	40	37	41	37	35	31	32	43	33	36	44	34	38	47	40	37	30	36	45	37	39
Agriculture development and support services	51	50	62	51	52	53	53	50	41	47	53	45	52	55	51	39	51	56	46	47	54	49	50	53
Development and activation of the town centre	46	46	47	48	44	48	44	45	43	42	48	45	43	48	45	48	48	46	46	49	36	54	38	49
Place to visit	60	61	59	62	59	64	49	57	52	56	55	56	60	70	60	67	59	61	58	55	56	59	52	69
Tourism attractions and destination marketing	50	51	43	51	50	52	46	51	47	48	50	49	48	53	48	50	48	52	49	41	40	55	43	56
Education, training, life-long learning	44	45	37	46	43	48	37	42	37	34	43	39	45	50	39	39	44	45	43	39	40	47	37	49
Library services	73	73	71	71	75	73	75	74	67	72	71	73	71	76	70	68	56	73	73	68	61	72	72	78
Telecommunications and internet services	52	52	55	50	54	52	54	50	44	47	55	49	48	55	47	42	42	56	45	50	52	51	49	54

MARKYT� community priorities

Other stakeholder groups

Base: Out of area ratepayers and visitors

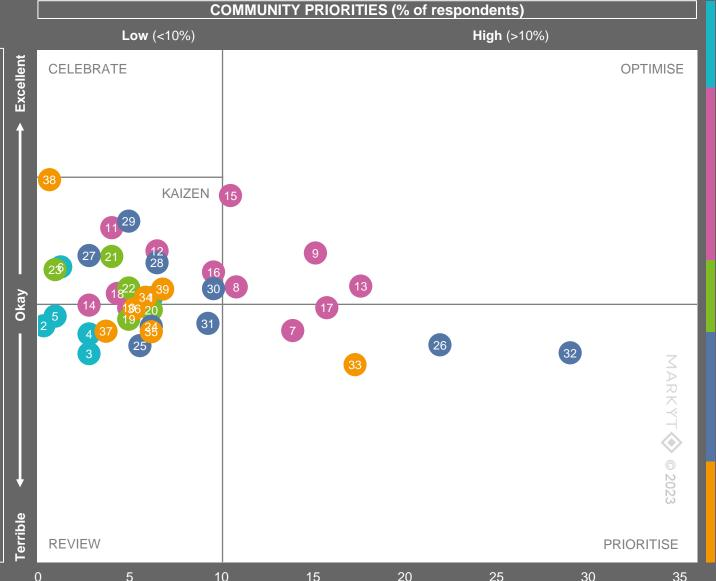


- Council's leadership
- Advocacy and lobbying
- Consultation
- Communication
- Change, innovation and technology
- Customer service
- Youth services and facilities
- 8 Family and children services
- 9 Seniors' services, facilities and care
- 10 Disability access and inclusion
- 11 Respect for First Nations peoples
- 12 Volunteer recognition and support
- 13 Health and community services
- 14 Public health and wellbeing programs
- 15 Sport and recreation facilities
- 16 Festivals, events, art and culture
- 17 Community safety and crime prevention
- 18 Lighting of streets and public places
- 19 Sustainability and climate change
- 20 Conservation and environment
- 21 Waste management services
- 22 Animal management
- 23 Natural disaster management
- 24 Responsible growth & development
- 25 Planning and building approvals
- 26 Housing
- 27 Local history and heritage
- 28 Community buildings, halls and toilets
- 29 Playgrounds, parks and reserves
- 30 Streetscapes, trees and verges
- 31 Footpaths, trails and cycleways
- 32 Local roads
- 33 Economic development and job creation
- 34 Agriculture development and support
- 35 Town centre development and activation
- 36 Tourism attractions and marketing
- 37 Education, training, life-long learning
- 38 Library services
- 39 Telecommunications and internet

Q. How would you rate performance in the following areas? Base: All respondents, excludes unsure and no response. (n=varies)

Q. Which areas would you most like the Council to focus on improving? Base: All respondents, excludes no response (n=47) Copyright CATALYSE® Ptv Ltd. © 2023

Base: Community organisations

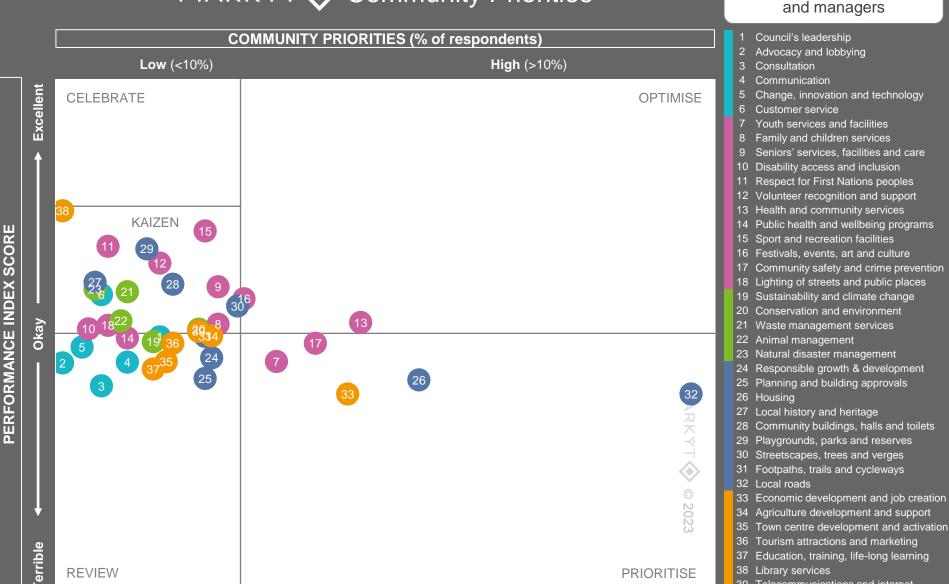


PERFORMANCE INDEX SCORI

- Council's leadership
- Advocacy and lobbying
- Consultation
- Communication
- Change, innovation and technology
- Customer service
- Youth services and facilities
- 8 Family and children services
- 9 Seniors' services, facilities and care
- 10 Disability access and inclusion
- 11 Respect for First Nations peoples
- 12 Volunteer recognition and support
- 13 Health and community services
- 14 Public health and wellbeing programs
- 15 Sport and recreation facilities
- 16 Festivals, events, art and culture
- 17 Community safety and crime prevention
- 18 Lighting of streets and public places
- 19 Sustainability and climate change
- 20 Conservation and environment
- 21 Waste management services
- 22 Animal management
- 23 Natural disaster management
- 24 Responsible growth & development
- 25 Planning and building approvals
- 26 Housing
- 27 Local history and heritage
- 28 Community buildings, halls and toilets
- 29 Playgrounds, parks and reserves
- 30 Streetscapes, trees and verges
- 31 Footpaths, trails and cycleways
- 32 Local roads
- 33 Economic development and job creation
- 34 Agriculture development and support
- 35 Town centre development and activation
- 36 Tourism attractions and marketing
- 37 Education, training, life-long learning
- 38 Library services
- 39 Telecommunications and internet

Q. How would you rate performance in the following areas? Base: All respondents, excludes unsure and no response. (n=varies)

Q. Which areas would you most like the Council to focus on improving? Base: All respondents, excludes no response (n=324) Copyright CATALYSE® Ptv Ltd. © 2023



30

35

25

Q. How would you rate performance in the following areas? Base: All respondents, excludes unsure and no response. (n=varies)

20

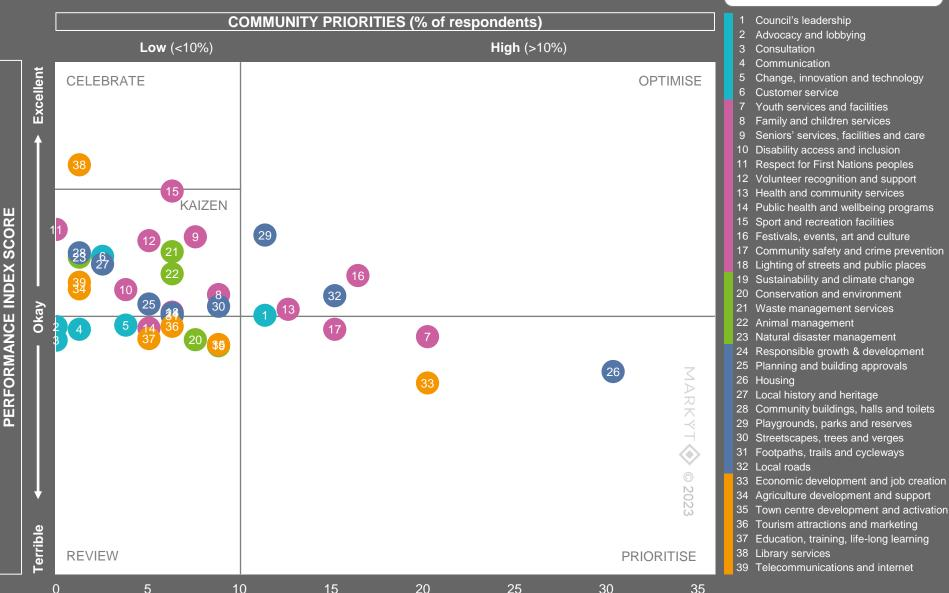
Q. Which areas would you most like the Council to focus on improving? Base: All respondents, excludes no response (n=283)

10

39 Telecommunications and internet

Base: Business owners

Base: Councillors and Shire employees



- Q. How would you rate performance in the following areas? Base: All respondents, excludes unsure and no response. (n=varies)
- Q. Which areas would you most like the Council to focus on improving? Base: All respondents, excludes no response (n=79)



www.catalyse.com.au
Office 3, 996 Hay Street, Perth WA 6000
PO Box 8007, Cloisters Square WA 6850
Phone +618 9226 5674

Email: info@catalyse.com.au

ABN 20 108 620 855

